

Second Quarter 2002 - Publication Date: Aug. 7, 2002

Publisher & Managing Editor

Mason Cole publisher@sotd.info

Editorial Staff

Cameron Powell Raymond King

Contributing Editors

Ron Wiener

Technology, Data Management & Analysis

Len Bayles Denney Cole Polly Hodson

Production

Anita E. Marks

Contact

Tel: 800-790-SOTD (7683) Fax: 503-274-9749 E-mail: publisher@sotd.info

State of the Domain is a monthly publication of SnapNames.com, Inc.

To accommodate inclusion of a full set of data, the report is typically released three weeks following quarter-end.

SnapNames compiles data in the public domain in order to present information on industry trends.

The editors assume that readers are already familiar with the industry and its terminology—for readers who are not, we recommend the www.ICANN.org site as a starting point for definitive historical documents and technical resources.

SnapNames does not warrant the accuracy of information in this document. Please read further disclaimers and information on our methodology within.

In This Issue

Message from the Publisher
June 2002 and Q2 Industry Data Review
QUARTERLY REPORT: NOTES FROM ALL OVER
METHODOLOGIES & STATISTICAL ACCURACY

Message from the Publisher

Summer greetings again — except, of course, to our friends in the Southern Hemisphere. Winter greetings to you.

So there we are, crunching the numbers and making sure they're right for this edition, and meanwhile glancing at July's CNO zone file from time to time. For the first two weeks, things looked pretty good, and in fact there was growth. We thought maybe another big drop was imminent and the number would trend lower again. But it didn't. It held firm, and (pardon giving away the news on the cover page, but hey, you were going to read it after you turned the page anyway) in fact, July's numbers saw zone file growth for the first time since Q3 2001. Now if we can just get the stock market to behave the same way.

You're asking, "So, why are you telling me this in the *Second Quarter 2002* report?" Mainly for this reason: *State of the Domain* is migrating to a quarterly distribution schedule for its comprehensive report. Monthly updates on zone file counts and other relevant industry metrics will be available on our website at www.sotd.info, providing monthly data on a more timely basis for those of you who need to stay keenly abreast of the marketplace. Meanwhile, *State of the Domain* will publish quarterly, affording our analysts greater perspective to divine broader trends as they develop.

Now, to the current issue. Coverage of the industry's current snapshot begins on page 3, and is followed first by monthly and then by quarterly data in categories for which it is available. Our feature this month is on Bob Parsons, the founder of GoDaddy Software, one of the industry's most nimble players and the source of a very interesting growth story. Cameron Powell also provides informative notes from around the industry.

Please stay in touch. We're at <u>publisher@sotd.info</u>.

Regards,

Mason Cole Publisher



Available 500n!

Wholesale API

Available to registrars and resellers on September 1, 2002, SnapNames' new application programming interface (API) brings you access to high-demand domain name services, including:

- · Domain name back-ordering
- Registration monitoring
- Domain name availability alerts

The benefits:

Immediate incremental revenue opportunity

Immediately extend your customer offerings with high-margin back-order and monitoring services. Additional value-added products available later.

Wholesale pricing

You decide what price to offer your end-user customers.

One face to the customer – yours

Services integrate into your existing order flow, under your own brand – *the customer never leaves your website*.

Quick and easy implementation

Our technical team works with you and your outside providers to install in *days*, not weeks.

To see a demonstration of revenue opportunities, or to discuss API features, please contact Cameron Powell:

cameronp@snapnames.com

1-800-385-4075 (toll free in the U.S.) 503-219-9990 (international calls)

Q2 2002

Q2 2002 Market Overview

Up And Around

by Ron Wiener, Contributing Editor

The shrinkage of the CNO (COM/NET/ORG) zone file continues to slow this month, as has been the trend for the past several months. Since October of 2001, massive purging of both speculator-boom and promotional-giveaway domain names has resulted in a dramatic diminution of CNO registrations from more than 30.6 million ¹ to 27.1 million at the end of June, a drop of 11.4% from its peak level. The worst does finally seem to be over, as the negative side effects from the purging therapy begin to diminish. In June, the CNO zone file shrank by only 192,000 names.

And here's the big news: Early indications are that the July CNO zone file actually expanded by more than 100,000 names. This is the first expansion since September 2001.

CNO Zone File Sizes:

 July 2002
 27,242,790

 June 2002
 27,113,371

 Growth
 129,419

As we've been commenting for the past few months, sales of new domain name registrations have been on a steady rise. The impact to the zone file is due to non-renewal (i.e., expiration and deletion) of millions of names that were bought during earlier land rushes and then abandoned, including a large number given away by certain registrars for promotional purposes one to two years ago. On a percentage basis, most of the deletions (or lack of growth, depending on how you want to look at it) were from the NET pile. This original "alternative TLD" has been made less attractive by the new gTLDs that are now available. Perhaps due to the recent media attention on the ORG registry re-delegation, ORG registrations have been disproportionately healthier compared to COM and NET. More likely, there were never as many speculator and promotional names in the ORG registry to begin with.

Within the new TLDs there has been continued gradual slowing now that the initial land rush orders have been

fully processed. BIN names (BIZ, INFO and NAME) grew at a rate of approximately 3.1% in June. This slowing is especially pronounced when compared to May, when each BIN category grew by an average of 4.5%. Early indications from July's data show an approximate 4.2% growth rate, which suggests an average monthly BIN growth rate of a little less than 4% in aggregate. The US ccTLD, which had a delayed-reaction land rush in May with 87,000 registrations, added only 31,600 names in June (and a roughly similar figure per preliminary July data), indicating that, like INFO in its early days, US is probably going to grow at a rate of between 800 and 1,000 names a day post-land rush, at least for the near future.

Registrar Market Shares

Action in the top ten ranks mimicked recent months. Among the publicly-held dominators of the industry, VeriSign Registrar lost nearly 400,000 registrations, holding its #1 position but with a downsized 33% market share. In its second quarter results, VeriSign reported 10.3 million in total names under management. According to a VeriSign spokesperson, this includes approximately 320,000 internationalized domain name (IDN) and 327,000 ccTLD registrations with VeriSign Registrar. VeriSign reports that another approximately 200,000 IDN and ccTLD registrations are spread among its other accreditations (NameSecure, SRSPlus and NameEngine). Register.com, BulkRegister and CoreNic experienced continued albeit relatively minor losses, as

Table 1: Total Registrations per gTLD (June 2002)									
gTLD	Regist	Change							
gill	May	Jun	Net						
COM	21,351,928	21,198,557	(153,371)						
NET	3,623,412	3,586,124	(37,288)						
ORG	2,329,726	2,328,690	(1,036)						
CNO Total	27,305,066	27,113,371	(191,695)						
BIZ	678,709	700,962	22,253						
INFO	837,700	864,457	26,757						
NAME	75,324	77,448	2,124						
Totals	28,896,799	28,756,238	(140,561)						
US	237,632	269,233	31,601						

¹ As reported in State of the Domain, Third Quarter 2001.

has been their general trend for quite some time now. Tucows, which recently surpassed Register.com to become the second largest registrar, furthered its lead by 18,000 names in June. MelbourneIT, which recently surpassed BulkRegister to become #4, similarly furthered the gap between itself and its Baltimore-based competitor by 37,000 names.

eNom and GoDaddy continued their neck-and-neck race but held steady in their respective #6 and #7 positions. Both were just about tied for fastest gainer in June CNOBIN rankings, with approximately 75,000 new names each (this was theoretically a better performance on eNom's part, as it has been in business longer than GoDaddy, and therefore has had to absorb the offset of significantly more organic expirations in June). Congratulations are due to both companies for surpassing the million-name mark in June, expanding from five to seven the number of registrars who've joined the Millionaires' Club.

CoreNic dropped to the #10 position in its continued steady decline from its peak at #5, allowing DirectNIC to vault to #9 in CNOBIN and #8 in CNO, making it the third-fastest gainer in June. If CoreNic continues its slide, we project that DotRegistrar will join the CNOBIN top ten ranks (it is already #9 in CNO).

Other notables in the June CNOBIN market share rankings include Germany-based Schlund.de which, despite having dropped to #12 in CNO ranks, is in the #8 position in CNOBIN and was the fourth-largest

gainer. OnlineNIC (upped from #19 to #17) was the fifth-largest gainer. DomainIntellect, which was #118. at the bottom of the chart in May, catapulted to #66 position with 12,000 new registrations in June – this is interesting, given that the web site is still under construction as of press date (which leads us to guess that this is a speculator recently converted into a registrar).

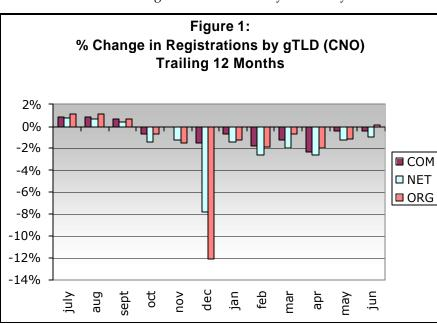
Market Summary

The CNOBIN/U market continues a slow but steady expansion in *new name* sales, and in July appears also to be turning the corner in *net name* sales for the first time since October 2001. While the major retail-focused registrars (VeriSign, Register.com) still vastly dominate the revenue and profitability charts for the US ccTLD, the fastest *market share* gainers are clearly tending to be wholesale and discount registrars typically pricing CNO names in the \$8 to \$10 range. (For a true assessment of revenue and profitability, we'd dearly love to have data on the true average price of domain names sold by each registrar, but the information is impossible to glean from retail prices listed on websites alone.)

Looking back to the creation of ICANN and the dawning of competition among multiple registrars worldwide, the domain name industry is going through the same economic makeover that most commodity industries eventually encounter. We expect to see more roll-up activity in the near future as part of this morphing process. In the meantime, consumers are getting the better end of the deal through competitive pricing.

As the number of registrars with *active* accreditations has steadily increased every month (now at 122), the concentration of registrations in the top ten has persisted in its slow but steady dispersal into the lower ranks. Much of this shifting is the result of a huge but stealthy secondary domain name industry which at

least 30 smaller registrars focus on nearly exclusively. Revenues – and perhaps more importantly, net margins — are most definitely bunched up near the top. With the industry nearing closure on the disposition of millions of expired promotional and speculator names, and the playing field leveling that is likely to occur if ICANN approves the price of VeriSign Registry's "Wait Listing



STATE OF THE DOMAIN

Q2 2002

Service" in August, the characteristics of the secondary market are changing in real-time.

With well over half a billion dollars in reserve cash being held by the publicly-held registrars alone, one would naturally expect some of that to be spent on an increasing number of acquisitions over the coming quarters. We will thus make one bold prediction in this issue of *State of the Domain*: The shifting of the concentration of registrations from the top ten to the bottom 112+ registrars will reverse before the end of this year. Whether this is a good thing or a bad thing is for philosophers to debate, but economists would be quick to point out that an industry that sells only 30,000 to 40,000 widgets a day across the globe, most at an average

gross margin of \$2 to \$3 per unit, could not possibly sustain 122 healthy companies.

Ron Wiener is the former Chairman, CEO and co-founder of SnapNames, and remains a regular contributor to the State of the Domain. He currently operates a consulting practice focusing on growth and M&A strategies for clients in the domain name industry, and can be reached directly at ronw@venturemechanics.com.

Table 2: Top 10 Registra										
Company	Jan	Feb	Mar	Apr	May	Jun	Aggregate	Dec Total	Jun Total	% Change
Verisign Registrar	(483,670)	(77,194)	(622,269)	(903,953)	(484,847)	(399,985)	(2,971,918)	12,152,115	9,180,197	-24.5%
Tucows	53,363	40,939	36,723	25,648	32,241	9,236	198,150	2,631,892	2,830,042	7.5%
Register.com	(105,745)	(90,123)	(92,008)	(34,674)	(18,363)	(7,313)	(348,226)	3,043,648	2,695,422	-11.4%
MelbourneIT	11,558	9,507	8,169	7,245	16,229	8,002	60,710	1,429,051	1,489,761	4.2%
Bulkregister	(25,857)	(39,593)	(40,293)	(56,709)	(20,463)	(27,856)	(210,771)	1,619,297	1,408,526	-13.0%
eNom	55,954	47,772	73,139	75,756	97,814	72,517	422,952	560,664	983,616	75.4%
GoDaddy	70,272	71,949	75,923	80,247	83,439	70,697	452,527	514,914	967,441	87.9%
DirectNIC.com	48,579	41,162	43,650	29,596	31,257	30,217	224,461	351,624	576,085	63.8%
DotRegistrar	20,985	23,089	29,725	33,000	22,959	9,069	138,827	425,167	563,994	32.7%
CoreNic	(41,189)	(38,545)	(37,213)	(35,459)	(25,623)	(17,194)	(195,223)	753,103	557,880	-25.9%
Totals	(395,750)	(11,037)	(524,454)	(779,303)	(265,357)	(252,610)	(2,228,511)	23,481,475	21,252,964	-9.5%
Volatility Analysis	Jan	Feb	Mar	Apr	May	Jun				
CNO Zone File Count	29,027,122	28,451,771	28,079,631	27,472,656	27,305,066	27,113,371		29,027,122	27,113,371	-15.2%
Change in CNO Zone File	(243,982)	(575,351)	(372,140)	(606,975)	(167,590)	(191,695)			(1,913,751)	

Figure 2: Top 10 Registrars Net New Registrations Dec. '01 - May '02

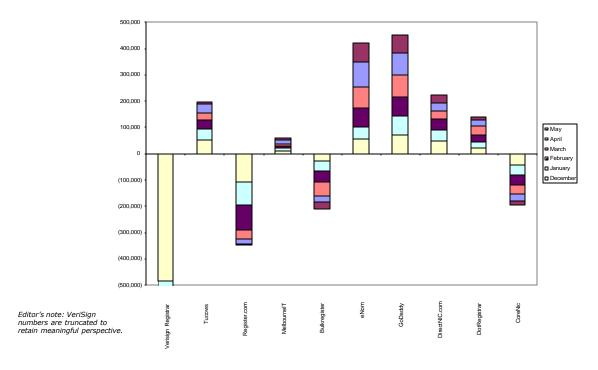
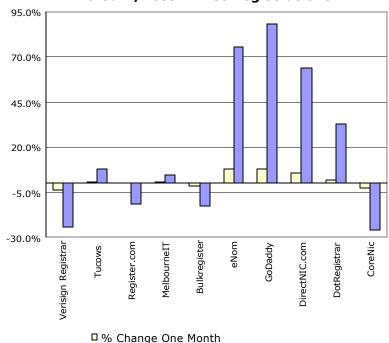


Figure 3: CNO Top 10 Registrars' % Gain/Loss in Net Registrations



- % Change 6 Months

Q2 2002

June 2002 - CNOBIN - Registrar Market Shares

Communic	Ran	ık	Market S	Share	Registrati	ons	Change
Company	May	Jun	May	Jun	May	Jun	Net
Verisign Registrar	1	1	34.26%	32.99%	9,874,342	9,480,463	(393,879)
Tucows	2	2	10.23%	10.31%	2,948,354	2,962,370	14,016
Register.com	3	3	9.91%	9.93%	2,857,178	2.853.144	(4,034)
MelbournelT	4	4	5.42%	5.48%	1,562,421	1,574,740	12,319
Bulkregister	5	5	5.15%	5.07%	1,484,917	1,458,441	(26,476)
eNom	6	6	3.37%	3.64%	970,076	1,045,548	75,472
GoDaddy	7	7	3.29%	3.55%	947,260	1,021,591	74,331
Schlund.de	8	8	2.26%	2.35%	652,534	674,367	21,833
DirectNIC.com	10	9	2.07%	2.18%	596,681	627,926	31,245
CoreNic	9	10	2.17%	2.12%	625,908	610,328	(15,580)
DotRegistrar	11	11	2.02%	2.06%	581,440	591,166	9,726
Dotster	12	12	1.97%	2.00%	568,564	573,764	5,200
Joker.com	13	13	1.59%	1.61%	459,724	463,006	3,282
Domain Discover	14	14	1.41%	1.43%	407,771	409,689	1,918
GANDI	15	15	1.16%	1.18%	333,638	338,305	4,667
<i>ItsYourDomain</i>	16	16	0.98%	1.03%	283,345	294,665	11,320
OnlineNIC	19	17	0.71%	0.78%	204,648	222,830	18,182
EasySpace	17	18	0.79%	0.76%	227,467	217,217	(10,250)
Domain Bank	18	19	0.76%	0.73%	219,465	210,032	(9,433)
Stargate	20	20	0.64%	0.66%	183,265	189,608	6,343
NameSecure	21	21	0.55%	0.53%	159,513	152,332	(7,181)
DomainPeople	22	22	0.52%	0.52%	149,726	149,031	(695)
YesNIC	23	23	0.50%	0.51%	145,495	147,231	1,736
Discount Domain	24	24	0.49%	0.50%	140,764	142,800	2,036
Ascio	25	25	0.45%	0.47%	130,923	136,496	5,573
NamesDirect	27	26	0.39%	0.41%	113,601	116,954	3,353
Paycenter	28	27	0.38%	0.40%	108,252	115,251	6,999
Names4Ever	26	28	0.41%	0.39%	119,017	112,928	(6,089)
IARegistry	29	29	0.35%	0.36%	100,997	103,676	2,679
AIT Domains.com	30	30	0.34%	0.34%	97,017	96,337	(680)
Alldomains.com	31	31	0.32%	0.33%	92,893	94,677	1,784
Name7.com	32	32	0.31%	0.32%	88,966	91,032	2,066
GKG.net	33	33	0.30%	0.30%	85,313	86,695	1,382
Doregi	34	34	0.28%	0.27%	79,450	78,067	(1,383)
EPAG	35	35	0.26%	0.27%	75,511	77,970	2,459
Nordnet	36	36	0.25%	0.25%	71,274	72,609	1,335
SRSplus	39	37	0.18%	0.20%	52,470	57,864	5,394
Active ISP	37	38	0.19%	0.20%	55,618	57,659	2,041 (775)
Netpia	38	39	0.19% 0.16%	0.19%	54,510	53,735 49,001	
Tmagnic.net TotalNIC	41	40		0.17%	47,013	<i>'</i>	1,988
dotearth	42	41	0.16%	0.16%	45,339	46,958	1,619 (2,307)
Namescout	40 43	42 43	0.16% 0.14%	0.16% 0.16%	47,509 41,412	45,202 44,663	3,251
TotalRegistrations	43	44	0.14%	0.16%	,	42,215	1,767
Namebay	44 47	45	0.14%	0.13%	40,448 35,919	38,347	2,428
Awregistry	46	46	0.12%	0.13%	35,930	37,678	1,748
Parava.net	48	47	0.12%	0.13%	35,482	37,076 37,184	1,702
Interdomain	49	48	0.12%	0.13%	35,220	37,164	1,821
NetNames	50	49	0.12%	0.13%	34,908	36,957	2,049
DomainInfo	45	50	0.13%	0.13%	36,196	36,317	121
DomainDiscount24	51	51	0.11%	0.12%	32,957	35,555	2,598
Catalog.com	54	52	0.10%	0.11%	29,571	31,356	1,785
Catalog.com	∥ 54	52 52	0.10%	0.11%		31,356	1,785
SignatureDomains	52	53	0.11%	0.11%	31,271	30,924	(347)
PSI-Japan	53	54	0.11%	0.10%	30,299	29,864	(435)
Oleane	55	55	0.08%	0.09%	23,954	24,582	628
Domainsite.com	56	56	0.08%	0.03%	21,653	22,538	885
eNameCo	57	57	0.07%	0.08%	21,021	21,661	640
1stDomain.Net	58	58	0.07%	0.07%	20,834	20,919	85
Directl.com	60	59	0.06%	0.07%	17,291	19,792	2,501
Virtual Internet	59	60	0.06%	0.06%	18,475	18,617	142
Misc	61	61	0.06%	0.06%	17,212	17.437	225

Q2 2002

Registration Technologies	64	62	0.04%	0.06%	11,862	17,038	5,176
Planet Domain	67	63	0.04%	0.04%	11,147	12,704	1,557
Secura-GmbH	62	64	0.04%	0.04%	12,582	12,695	113
DomainZoo	63	65	0.04%	0.04%	11,938	12,233	295
DomainIntellect	118	66	0.00%	0.04%	8	12,159	12,151
NameEngine	65	67	0.04%	0.04%	11,501	12,075	574
Nominate.net	68	68	0.04%	0.04%	11,016	11,456	440
DomainRegistry	66	69	0.04%	0.04%	11,480	11,315	(165)
Omnis.com	70	70	0.03%	0.03%	8,574	9,221	647
eMarkmonitor	73	71	0.03%	0.03%	7,424	8,933	1,509
Register.it	69	72	0.03%	0.03%	8,759	8,774	15
Nominalia	71	73	0.03%	0.03%	7,890	8,068	178
Globedom	72	74	0.03%	0.03%	7,529	7,891	362
BookMyName	74	75	0.02%	0.03%	7,172	7,415	243
Address Creation	75 70	76	0.02%	0.02%	6,888	7,182	294
shop4domain.com	76	77	0.02%	0.02%	6,827	6,976	149
ID Registry	77	78	0.02%	0.02%	6,643	6,705	62
Bluehill.com	80	79	0.02%	0.02%	5,313	6,104	791
Corporate Domains	79 70	80	0.02%	0.02%	5,669	6,101	432
123Registration	78	81	0.02%	0.02%	5,826	6,036	210
Cronon	82	82	0.02%	0.02%	4,588	5,988	1,400
Register.AOL	81	83	0.02%	0.02%	5,215	5,589	374
Eastcom.com	83	84	0.02%	0.02%	4,390	4,636	246 1,422
MrDomReg.com	86 84	85 86	0.01% 0.01%	0.02% 0.01%	3,206 3,953	4,628	323
Namesbeyond.com	ll .	86				4,276	239
000domains RGNames.com	85	87	0.01%	0.01%	3,474	3,713	414
Pair Networks	87 98	88 89	0.01% 0.00%	0.01% 0.01%	3,078 637	3,492	2,803
#1DNI	ll .	90				3,440	357
Domaindomain.com	88 89	91	0.01% 0.01%	0.01% 0.01%	2,860 2,445	3,217 2,445	0
DomReg	96	92	0.01%	0.01%	750	2,353	1,603
InterAccess	90	93	0.00%	0.01%	2,327	2,319	(8)
NameSystem	91	94	0.01%	0.01%	1,990	2,279	289
Web Express	92	95	0.01%	0.01%	1,972	1,970	(2)
OVH SARL	110	96	0.01%	0.01%	135	1,507	1,372
T-Systems	102	97	0.00%	0.01%	493	1,470	977
RegistrarsAsia.com	93	98	0.00%	0.00%	1,293	1,322	29
Galcomm	95	99	0.00%	0.00%	872	1,034	162
007Names	94	100	0.00%	0.00%	1,001	1,016	15
eNetRegistry	97	101	0.00%	0.00%	677	608	(69)
pAsia	99	102	0.00%	0.00%	598	596	(2)
Internetters	104	103	0.00%	0.00%	466	549	83
DomainRG	100	104	0.00%	0.00%	502	505	3
AAAQ.com	101	105	0.00%	0.00%	499	492	(7)
ChinaDNS	103	106	0.00%	0.00%	467	490	23
Alice's Registry	105	107	0.00%	0.00%	386	399	13
DomainProcessor.com	106	108	0.00%	0.00%	331	345	14
BestRegistrar	107	109	0.00%	0.00%	289	290	1
NetSearchers, Int.	108	110	0.00%	0.00%	143	157	14
PhillipineRegistry	109	111	0.00%	0.00%	141	148	7
DomainPro, Inc.	111	112	0.00%	0.00%	115	117	2
Bondi, LLC	112	113	0.00%	0.00%	88	92	4
Global Name Registry	113	114	0.00%	0.00%	68	68	0
Topnet	114	115	0.00%	0.00%	60	66	6
Transpac	115	116	0.00%	0.00%	56	64	8
Sitename.com	115	117	0.00%	0.00%	56	57	1
DomainCity	116	118	0.00%	0.00%	18	25	7
NewDentity	n/a	119	0.00%	0.00%	0	24	24
NameTree	117	120	0.00%	0.00%	10	10	0
RegistryRegistrar	118	121	0.00%	0.00%	8	8	0
Harleyzo-USA	119	122	0.00%	0.00%	3	3	0
			100%	100%	28,825,930	28,740,240	(85,690)

Q2 2002 - CNOBIN - Registrar Market Shares

Company	Ran	k	Market Share		Registrati	Change	
Company	Q1	Q2	Q1	Q2	ପା	Q2	Net
Verisign Registrar	1	1	38.09%	32.99%	11,244,863	9,480,463	(1,764,400)
Tucows	3	2	9.76%	10.31%	2,880,667	2,962,370	81,703
Register.com	2	3	9.83%	9.93%	2,900,846	2,853,144	(47,702)
MelbourneIT	5	4	5.19%	5.48%	1,531,020	1,574,740	43,720
Bulkregister	4	5	5.29%	5.07%	1,562,198	1,458,441	(103,757)
eNom	6	6	2.67%	3.64%	787,362	1,045,548	258,186
GoDaddy	7	7	2.62%	3.55%	774,515	1,021,591	247,076
Schlund.de DirectNIC.com	9	8	2.06%	2.35%	608,124	674,367	66,243 95,716
CoreNic	11 8	9 10	1.80% 2.32%	2.18% 2.12%	532,210 684,519	627,926 610,328	(74,191)
DotRegistrar	12	11	2.32% 1.77%	2.12%	523,643	591,166	67,523
Dotster	10	12	1.77 %	2.00%	546,717	573.764	27,047
Joker.com	13	13	1.55%	1.61%	457,407	463,006	5,599
Domain Discover	14	14	1.32%	1.43%	390,879	409,689	18,810
GANDI	15	15	1.08%	1.18%	320,046	338,305	18,259
ItsYourDomain	17	16	0.87%	1.03%	255,728	294,665	38,937
OnlineNIC	21	17	0.56%	0.78%	164,892	222,830	57,938
EasySpace	16	18	0.93%	0.76%	273,521	217,217	(56,304)
Domain Bank	18	19	0.80%	0.73%	236,084	210,032	(26,052)
Stargate	20	20	0.56%	0.66%	166,675	189,608	22,933
NameSecure	19	21	0.78%	0.53%	229,259	152,332	(76,927)
DomainPeople	22	22	0.50%	0.52%	146,528	149,031	2,503
YesNIC	24	23	0.46%	0.51%	134,942	147,231	12,289
Discount Domain	23	24	0.46%	0.50%	135,957	142,800	6,843
Ascio	26	25	0.42%	0.47%	122,725	136,496	13,771
NamesDirect	27	26	0.34%	0.41%	100,030	116,954	16,924
Paycenter	30	27	0.31%	0.40%	92,887	115,251	22,364
Names4Ever	25	28	0.42%	0.39%	123,103	112,928	(10,175)
IARegistry	29	29	0.33%	0.36%	97,016	103,676	6,660
AIT Domains.com Alldomains.com	28 32	30 31	0.34% 0.27%	0.34% 0.33%	99,036	96,337 94,677	(2,699) 14,024
Name7.com	34	32	0.27%	0.33%	80,653 77,870	91,032	13,162
GKG.net	31	33	0.20%	0.32 %	80,697	86,695	5,998
Doregi	33	34	0.27%	0.30 %	79,877	78,067	(1,810)
EPAG	35	35	0.24%	0.27%	70,010	77,970	7,960
Nordnet	36	36	0.22%	0.25%	65,698	72,609	6,911
SRSplus	40	37	0.14%	0.20%	40,643	57,864	17,221
Active ISP	38	38	0.17%	0.20%	49,767	57,659	7,892
Netpia	37	39	0.19%	0.19%	56,127	53,735	(2,392)
Tmagnic.net	41	40	0.14%	0.17%	40,621	49,001	8,380
TotalNIC	52	41	0.10%	0.16%	28,326	46,958	18,632
dotearth	39	42	0.17%	0.16%	49,743	45,202	(4,541)
Namescout	46	43	0.11%	0.16%	33,597	44,663	11,066
TotalRegistrations	44	44	0.12%	0.15%	35,275	42,215	6,940
Namebay	50	45	0.10%	0.13%	30,240	38,347	8,107
Awregistry	42	46	0.12%	0.13%	36,471	37,678	
Parava.net	48	47	0.11%	0.13%	32,677	37,184	4,507
Interdomain	45	48	0.11%	0.13%	33,598	37,041	3,443
NetNames DomainInfo	49	49	0.10%	0.13%	30,383	36,957	6,574 (113)
DomainDiscount24	43 53	50 51	0.12% 0.09%	0.13% 0.12%	36,430 26,646	36,317 35,555	8,909
Catalog.com	53 54	52	0.09%	0.12%	26,437	31,356	4,919
SignatureDomains	47	53	0.03%	0.11%	32,801	30,924	(1,877)
PSI-Japan	51	54	0.11%	0.11%	30,021	29,864	(157)
Oleane	56	55	0.08%	0.09%	22,248	24,582	2,334
Domainsite.com	59	56	0.06%	0.08%	17,654	22,538	4,884
eNameCo	55	57	0.08%	0.08%	22,917	21,661	(1,256)
1stDomain.Net	57	58	0.07%	0.07%	20,424	20,919	495
Directl.com	64	59	0.03%	0.07%	10,034	19,792	9,758
Virtual Internet	58	60	0.06%	0.06%	17,882	18,617	735
Misc	75	61	0.02%	0.06%	5,353	17,437	12,084
Registration Technologies	79	62	0.01%	0.06%	4,231	17,038	12,807

Planet Domain	00	00	0.000/	0.040/	7.000	40.704	4,898
Secura-GmbH	68 60	63 64	0.03% 0.04%	0.04% 0.04%	7,806 12,526	12,704 12,695	169
DomainZoo	65	65	0.04%	0.04%	9,371	12,093	2,862
DomainIntellect	n/a	66	0.00%	0.04%	0	12,159	12,159
NameEngine	62	67	0.04%	0.04%	10,411	12,075	1,664
Nominate.net	63	68	0.03%	0.04%	10,073	11,456	1,383
DomainRegistry	61	69	0.04%	0.04%	11,366	11,315	(51)
Omnis.com	70	70	0.02%	0.03%	7,120	9,221	2,101
eMarkmonitor	72	71	0.02%	0.03%	6,358	8,933	2,575
Register.it	66	72	0.03%	0.03%	8,741	8,774	33
Nominalia	69	73	0.02%	0.03%	7,288	8,068	780
Globedom	71	74	0.02%	0.03%	7,109	7,891	782
BookMyName	67	75	0.03%	0.03%	8,638	7,415	(1,223)
Address Creation	76	76	0.02%	0.02%	5,323	7,182	1,859
shop4domain.com	73	77	0.02%	0.02%	6,126	6,976	850
ID Registry	74	78	0.02%	0.02%	5,963	6,705	742
Bluehill.com	80	79	0.01%	0.02%	4,191	6,104	1,913
Corporate Domains	78	80	0.02%	0.02%	4,606	6,101	1,495
123Registration Cronon	77 97	81	0.02%	0.02% 0.02%	4,671	6,036	1,365 3,581
Register.AOL	87 81	82 83	0.01% 0.01%	0.02%	2,407 4,084	5,988 5,589	1,505
Eastcom.com	82	84	0.01%	0.02%	4,084 3,999	5,589 4,636	637
MrDomReg.com	84	85	0.01%	0.02%	2,954	4,628	1,674
Namesbeyond.com	93	86	0.00%	0.02 %	977	4,276	3,299
000domains	83	87	0.00%	0.01%	3,021	3,713	692
RGNames.com	85	88	0.01%	0.01%	2,528	3,492	964
Pair Networks	n/a	89	0.00%	0.01%	0	3,440	3,440
#1DNI	89	90	0.01%	0.01%	2,334	3,217	883
Domaindomain.com	86	91	0.01%	0.01%	2,445	2,445	0
DomReg	n/a	92	0.00%	0.01%	0	2,353	2,353
InterAccess	88	93	0.01%	0.01%	2,349	2,319	(30)
NameSystem	107	94	0.00%	0.01%	149	2,279	2,130
Web Express	90	95	0.01%	0.01%	1,808	1,970	162
OVH SARL	n/a	96	0.00%	0.01%	0	1,507	1,507
T-Systems	105	97	0.00%	0.01%	180	1,470	1,290
RegistrarsAsia.com	91	98	0.00%	0.00%	1,216	1,322	106
Galcomm	94	99	0.00%	0.00%	825	1,034	209
007Names	92	100	0.00%	0.00%	994	1,016	22
eNetRegistry	96	101	0.00%	0.00%	758	608	(150)
pAsia	97	102	0.00%	0.00%	600	596	(4)
Internetters	103	103	0.00%	0.00%	322	549	227
DomainRG	101	104	0.00%	0.00%	425	505	80
AAAQ.com ChinaDNS	98	105	0.00%	0.00%	533	492	(41)
Alice's Registry	100	106	0.00%	0.00%	433	490	57 58
DomainProcessor.com	102 99	107 108	0.00% 0.00%	0.00% 0.00%	341 493	399 345	(148)
BestRegistrar	104	109	0.00%	0.00%	265	290	25
NetSearchers, Int.	112	110	0.00%	0.00%	31	157	126
PhillipineRegistry	106	111	0.00%	0.00%	176	148	(28)
DomainPro, Inc.	108	112	0.00%	0.00%	105	117	12
Bondi, LLC	109	113	0.00%	0.00%	65	92	27
Global Name Registry	110	114	0.00%	0.00%	62	68	6
Topnet	114	115	0.00%	0.00%	19	66	47
Transpac	113	116	0.00%	0.00%	24	64	40
Sitename.com	111	117	0.00%	0.00%	56	57	1
DomainCity	115	118	0.00%	0.00%	15	25	10
NewDentity	n/a	119	0.00%	0.00%	0	24	24
NameTree	116	120	0.00%	0.00%	10	10	0
RegistryRegistrar	117	121	0.00%	0.00%	7	8	1
Harleyzo-USA	118	122	0.00%	0.00%	1	3	2
NameZero	95	n/a	0.00%	0.00%	787	0	(787)
			100%	100%	29,524,235	28,740,240	(783,995)

June 2002 - CNOBIN - Registrar Market Shares Gains & Losses

Company	Change	Change
eNom	Percent 0.26%	Net 75,472
GoDaddy	0.26%	74,331
DirectNIC.com	0.11%	31,245
Schlund.de	0.08%	21,833
OnlineNIC	0.06%	18,182
Tucows	0.05%	14,016
MelbourneIT	0.04%	12,319
DomainIntellect	0.04%	12,151
Its Your Domain	0.04%	11,320
DotRegistrar Paycenter	0.03% 0.02%	9,726
Stargate	0.02%	6,999 6,343
Ascio	0.02%	5,573
SRSplus	0.02%	5,394
Dotster	0.02%	5,200
Registration Technologies	0.02%	5,176
GANDI	0.02%	4,667
NamesDirect	0.01%	3,353
Joker.com	0.01%	3,282
Namescout	0.01%	3,251
Pair Networks IARegistry	0.01%	2,803
DomainDiscount24	0.01% 0.01%	2,679 2,598
Directl.com	0.01%	2,501
EPAG	0.01%	2,459
Namebay	0.01%	2,428
Name7.com	0.01%	2,066
NetNames	0.01%	2,049
Active ISP	0.01%	2,041
Discount Domain	0.01%	2,036
Tmagnic.net	0.01%	1,988
Domain Discover Interdomain	0.01%	1,918
Catalog.com	0.01% 0.01%	1,821 1,785
Alldomains.com	0.01%	1,784
TotalRegistrations	0.01%	1,767
Awregistry	0.01%	1,748
YesNIC	0.01%	1,736
Parava.net	0.01%	1,702
TotalNIC	0.01%	1,619
DomReg	0.01%	1,603
Planet Domain eMarkmonitor	0.01%	1,557
MrDomReg.com	0.01% 0.00%	1,509 1,422
Cronon	0.00%	1,400
GKG.net	0.00%	1,382
OVH SARL	0.00%	1,372
Nordnet	0.00%	1,335
T-Systems	0.00%	977
Domainsite.com	0.00%	885
Bluehill.com	0.00%	791
Omnis.com eNameCo	0.00%	647
Oleane	0.00% 0.00%	640 628
NameEngine	0.00%	574
Nominate.net	0.00%	440
Corporate Domains	0.00%	432
RGNames.com	0.00%	414
Register.AOL	0.00%	374
Globedom	0.00%	362
#1DNI	0.00%	357
Namesbeyond.com	0.00%	323
DomainZoo	0.00%	295
Address Creation	0.00%	294
NameSystem	0.00%	289

Eastcom.com	0.00%	246
BookMyName	0.00%	243
000domains	0.00%	239
Misc	0.00%	225
123Registration	0.00%	210
Nominalia	0.00%	178
Galcomm	0.00%	162
shop4domain.com	0.00%	149
Virtual Internet	0.00%	142
DomainInfo	0.00%	121
Secura-GmbH	0.00%	113
1stDomain.Net	0.00%	85
Internetters	0.00%	83
ID Registry	0.00%	62
RegistrarsAsia.com	0.00%	29
NewDentity	0.00%	24
ChinaDNS	0.00%	23
Register.it	0.00%	15
007Names	0.00%	15
DomainProcessor.com	0.00%	14
NetSearchers, Int.	0.00%	14
Alice's Registry	0.00%	13
Transpac	0.00%	8
PhillipineRegistry	0.00%	7
DomainCity	0.00%	7
Topnet	0.00%	6
Bondi, LLC	0.00%	4
DomainRG	0.00%	3
DomainPro, Inc.	0.00%	2
BestRegistrar	0.00%	1
Sitename.com	0.00%	1
Domaindomain.com	0.00%	0
Global Name Registry	0.00%	0
NameTree	0.00%	0
RegistryRegistrar	0.00%	0
Harleyzo-USA	0.00%	0
Web Express	0.00%	(2)
pAsia	0.00%	(2)
AAAQ.com	0.00%	(7)
InterAccess	0.00%	(8)
eNetRegistry	0.00%	(69)
DomainRegistry	0.00%	(165)
SignatureDomains	0.00%	(347)
PSI-Japan	0.00%	(435)
AIT Domains.com	0.00%	(680)
DomainPeople	0.00%	(695)
Netpia	0.00%	(775)
Doregi	0.00%	(1,383)
dotearth	-0.01%	(2,307)
Register.com	-0.01%	(4,034)
Names4Ever	-0.02%	(6,089)
NameSecure	-0.02%	(7,181)
Domain Bank	-0.03%	(9,433)
EasySpace	-0.04%	(10,250)
CoreNic	-0.05%	
Bulkregister	-0.09%	
Verisign Registrar	-1.37%	(393,879)

WWW.SOTD.INFO

(85,690)

-0.30%

Q2 2002 - CNOBIN - Registrar Market Shares Gains & Losses

Company	Change	Change
	Percent	Net
eNom GoDaddy	0.87% 0.84%	258,186
DirectNIC.com	0.32%	247,076 95,716
Tucows	0.32 %	81,703
DotRegistrar	0.23%	67,523
Schlund.de	0.22%	66,243
OnlineNIC	0.20%	57,938
MelbournelT	0.15%	43,720
Its Your Domain	0.13%	38,937
Dotster	0.09%	27,047
Stargate	0.08%	22,933
Paycenter	0.08%	22,364
Domain Discover	0.06%	18,810
TotalNIC	0.06%	18,632
GANDI SRSplus	0.06%	18,259
NamesDirect	0.06%	17,221
Alldomains.com	0.06% 0.05%	16,924 14,024
Ascio	0.05%	13,771
Name7.com	0.04%	13,162
Registration Technologies	0.04%	12,807
YesNIC	0.04%	12,289
DomainIntellect	0.04%	12,159
Misc	0.04%	12,084
Namescout	0.04%	11,066
Directl.com	0.03%	9,758
DomainDiscount24	0.03%	8,909
Tmagnic.net	0.03%	8,380
Namebay	0.03%	8,107
EPAG	0.03%	7,960
Active ISP	0.03%	7,892
TotalRegistrations	0.02%	6,940
Nordnet	0.02%	6,911
Discount Domain	0.02%	6,843
IARegistry NetNames	0.02% 0.02%	6,660 6,574
GKG.net	0.02%	5,998
Joker.com	0.02%	5,599
Catalog.com	0.02%	4,919
Planet Domain	0.02%	4,898
Domainsite.com	0.02%	4,884
Parava.net	0.02%	4,507
Cronon	0.01%	3,581
Interdomain	0.01%	3,443
Pair Networks	0.01%	3,440
Namesbeyond.com	0.01%	3,299
DomainZoo	0.01%	2,862
eMarkmonitor	0.01%	2,575
DomainPeople	0.01%	2,503
DomReg Oleane	0.01%	2,353
	0.01%	2,334
NameSystem Omnis.com	0.01% 0.01%	2,130 2,101
Bluehill.com	0.01%	1,913
Address Creation	0.01%	1,859
MrDomReg.com	0.01%	1,674
NameEngine	0.01%	1,664
OVH SARL	0.01%	1,507
Register.AOL	0.01%	1,505
Corporate Domains	0.01%	1,495
Nominate.net	0.00%	1,383
123Registration	0.00%	1,365
T-Systems	0.00%	1,290
Awregistry	0.00%	1,207
RGNames.com	0.00%	964

	RGNames.com	0.00%	964
	#1DNI	0.00%	883
	shop4domain.com	0.00%	850
	Globedom	0.00%	782
	Nominalia	0.00%	780
	ID Registry	0.00%	742
	Virtual Internet	0.00%	735
	000domains	0.00%	692
	Eastcom.com	0.00%	637
	1stDomain.Net	0.00%	495
	Internetters	0.00%	227
	Galcomm	0.00%	209
	Secura-GmbH	0.00%	169
	Web Express	0.00%	162
	NetSearchers, Int.	0.00%	126
	RegistrarsAsia.com	0.00%	106
	DomainRG	0.00%	80
	Alice's Registry	0.00%	58
	ChinaDNS	0.00%	57
	Topnet	0.00%	47
	Transpac	0.00%	40
	Register.it	0.00%	33
	Bondi, LLC	0.00%	27
	BestRegistrar	0.00%	25
	NewDentity	0.00%	24
	007Names	0.00%	22
	DomainPro, Inc.	0.00%	12
	DomainCity	0.00%	10
	Global Name Registry	0.00%	6
	Harleyzo-USA	0.00%	2
	Sitename.com	0.00%	1
	RegistryRegistrar	0.00%	1
	Domaindomain.com	0.00%	0
	NameTree	0.00%	0
	pAsia	0.00%	(4)
	PhillipineRegistry	0.00%	(28)
	InterAccess	0.00%	(30)
	AAAQ.com	0.00%	(41)
	DomainRegistry	0.00%	(51)
	DomainInfo	0.00%	(113)
	DomainProcessor.com	0.00%	(148)
	eNetRegistry	0.00%	(150)
	PSI-Japan NameZero	0.00%	(157)
		0.00%	(787)
	BookMyName	0.00%	(1,223)
	eNameCo	0.00%	(1,256)
	Doregi Signatura Damaina	-0.01%	(1,810)
	SignatureDomains	-0.01%	(1,877)
	Netpia AIT Domains.com	-0.01%	(2,392)
		-0.01%	(2,699)
	dotearth Names 4 Ever	-0.02%	(4,541) (10,175)
	Names4Ever Domain Bank	-0.03% -0.00%	
	Register.com	-0.09%	(26,052)
	Register.com EasySpace	-0.16%	(47,702)
	EasySpace CoreNic	-0.19%	i
	Corenic NameSecure	-0.25%	(74,191)
	NameSecure Bulkregister	-0.26%	(76,927)
	Verisign Registrar	-0.35% -5.98%	(103,757)
	vonsign Negistiai	-5.96%	(1,764,400)
- 1			

State of the Domain $^{\mathsf{TM}}$

Q2 2002

June 2002 CNO Registrar Market Share

Company	Ran	k	Market S	hare	Registra	tions	Change
Company	May	Jun	May	Jun	May	Jun	Net
Verisign Registrar	1	1	35.17%	33.88%	9,580,182	9,180,197	(399,985)
Tucows	2	2	10.36%	10.44%	2,820,806	2,830,042	9,236
Register.com	3	3	9.92%	9.95%	2,702,735	2,695,422	(7,313)
MelbournelT	4	4	5.44%	5.50%	1,481,759	1,489,761	8,002
Bulkregister	5	5	5.27%	5.20%	1,436,382	1,408,526	(27,856)
eNom	6	6	3.35%	3.63%	911,099	983,616	72,517
GoDaddy	7	7	3.29%	3.57%	896,744	967,441	70,697
DirectNIC.com	10	8	2.00%	2.13%	545,868	576,085	30,217
DotRegistrar	9	9	2.04%	2.08%	554,925	563,994	9,069
CoreNic	8	10	2.11%	2.06%	575,074	557,880	(17,194)
Dotster College de la college	11	11	2.00%	2.03%	544,601	549,075	4,474
Schlund.de	12	12	1.86%	1.92%	506,695	521,548	14,853
Joker.com	13	13	1.53%	1.54%	415,467	417,655	2,188
Domain Discover GANDI	14	14	1.43%	1.45%	390,839	392,196	1,357 3,835
ItsYourDomain	15 16	15	1.19%	1.21% 1.02%	324,733	328,568	9,266
OnlineNIC	19	16 17	0.98% 0.73%	0.80%	267,995 199,206	277,261 217,089	17,883
EasySpace	17	18	0.73%	0.86%	215,327	204,829	(10,498)
Domain Bank	17	19	0.75%	0.70%	204,810	195,074	(9,736)
Stargate	20	20	0.73%	0.72%	183,265	189,608	6,343
NameSecure	21	21	0.56%	0.54%	152,769	145,131	(7,638)
Discount Domain	23	22	0.49%	0.49%	132,202	133,888	1,686
DomainPeople	22	23	0.49%	0.49%	133,460	132,569	(891)
YesNIC	24	24	0.48%	0.49%	130,398	131,824	1,426
NamesDirect	26	25	0.41%	0.43%	112,381	115,674	3,293
Paycenter	27	26	0.40%	0.43%	108,252	115,251	6,999
Names4Ever	25	27	0.42%	0.40%	115,136	108,967	(6,169)
IARegistry	28	28	0.37%	0.38%	100,044	102,697	2,653
AIT Domains.com	29	29	0.35%	0.35%	95,432	94,707	(725)
Ascio	31	30	0.31%	0.33%	83,608	88,312	4,704
GKG.net	30	31	0.31%	0.32%	85,313	86,695	1,382
Alldomains.com	32	32	0.30%	0.30%	80,890	82,465	1,575
Name7.com	33	33	0.28%	0.29%	76,966	78,729	1,763
Doregi	34	34	0.28%	0.27%	75,743	74,287	(1,456)
Nordnet	35	35	0.24%	0.25%	65,536	66,797	1,261
EPAG	36	36	0.23%	0.24%	63,555	65,924	2,369
Active ISP	37	37	0.20%	0.21%	55,551	57,554	2,003
Tmagnic.net	39	38	0.17%	0.18%	47,013	49,001	1,988
Netpia	38	39	0.18%	0.18%	49,506	48,653	(853)
TotalNIC	40	40	0.17%	0.17%	45,281	46,893	1,612
dotearth	41 42	41 42	0.16%	0.15%	43,061	40,755	(2,306)
Awregistry			0.13%	0.14%	35,550	37,281	1,731 3,142
Namescout Interdomain	43	43 44	0.13%	0.14%	34,084	37,226	1,782
Parava.net	44 45	45	0.13% 0.12%	0.13% 0.12%	34,063 31,796	35,845 33,278	1,782
Namebay	45	46	0.12%	0.12%	30,144	32,437	2,293
TotalRegistrations	46	47	0.11%	0.12%	30,489	32,113	1,624
SRSplus	53	48	0.09%	0.12%	25,536	29,760	4,224
Catalog.com	50	49	0.10%	0.11%	27,861	29,574	1,713
SignatureDomains	48	50	0.11%	0.11%	29,781	29,413	(368)
PSI-Japan	49	51	0.11%	0.11%	29,056	28,598	(458)
NetNames	52	52	0.10%	0.10%	25,973	27,815	1,842
DomainInfo	51	53	0.10%	0.10%	27,173	27,137	(36)
Oleane	54	54	0.09%	0.09%	23,954	24,582	628
Domainsite.com	55	55	0.08%	0.08%	21,653	22,538	885
Directl.com	58	56	0.06%	0.07%	15,243	17,714	2,471
DomainDiscount24	57	57	0.06%	0.06%	15,257	17,149	1,892

eNameCo	56	58	0.06%	0.06%	15,965	16,583	618
Registration Technologies	64	59	0.03%	0.05%	9,518	14,703	5,185
1stDomain.Net	59	60	0.05%	0.05%	13,699	13,781	82
Planet Domain	61	61	0.04%	0.05%	11,147	12,704	1,557
DomainIntellect	101	62	0.00%	0.04%	. 8	12,159	12,151
DomainRegistry	60	63	0.04%	0.04%	11,458	11,293	(165)
DomainZoo ,	62	64	0.04%	0.04%	10,826	11,104	278
Nominate.net	63	65	0.04%	0.04%	9,995	10,419	424
Omnis.com	66	66	0.03%	0.03%	8,300	8,917	617
Register.it	65	67	0.03%	0.03%	8,759	8,774	15
NameEngine	67	68	0.03%	0.03%	7,044	7,528	484
shop4domain.com	68	69	0.03%	0.03%	6,827	6,976	149
Address Creation	69	70	0.02%	0.03%	6,530	6,792	262
BookMyName	70	71	0.02%	0.02%	5,677	5,863	186
Register.AOL	73	72	0.02%	0.02%	5,215	5,589	374
eMarkmonitor	75	73	0.01%	0.02%	4,054	5,539	1,485
Secura-GmbH	71	74	0.02%	0.02%	5,493	5,535	42
ID Registry	72	75	0.02%	0.02%	5,324	5,386	62
Eastcom.com	74	76	0.02%	0.02%	4,390	4,636	246
MrDomReg.com	80	77	0.01%	0.02%	3,206	4,628	1,422
Bluehill.com	77	78	0.01%	0.02%	3,875	4,625	750
Namesbeyond.com	76	79	0.01%	0.02%	3,952	4,275	323
Globedom	78	80	0.01%	0.01%	3,633	3,910	277
123Registration	79	81	0.01%	0.01%	3,467	3,666	199
Pair Networks	92	82	0.00%	0.01%	602	3,345	2,743
Domaindomain.com	81	83	0.01%	0.01%	2,445	2,445	0
DomReg	90	84	0.00%	0.01%	750	2,353	1,603
InterAccess	82	85	0.01%	0.01%	2,327	2,319	(8)
NameSystem	84	86	0.01%	0.01%	1,990	2,279	289
RGNames.com Virtual Internet	87	87	0.01%	0.01%	1,768	2,166	398
	83 85	88 89	0.01%	0.01%	2,147	2,142 1,970	(5)
Web Express Nominalia	86	90	0.01%	0.01% 0.01%	1,972	1,898	(2) (25)
Corporate Domains	88	90 91	0.01% 0.01%	0.01%	1,923 1,478	1,898	395
OVH SARL	96	92	0.01%	0.01%	1,476	1,507	1,372
T-Systems	94	93	0.00%	0.01%	493	1,470	977
#1DNI	89	94	0.00%	0.01%	886	1,231	345
eNetRegistry	91	95	0.00%	0.00%	677	608	(69)
pAsia	93	96	0.00%	0.00%	598	596	(2)
000domains	95	97	0.00%	0.00%	283	354	71
Galcomm	n/a	98	0.00%	0.00%	0	151	151
Alice's Registry	97	99	0.00%	0.00%	72	83	11
Topnet	98	100	0.00%	0.00%	60	66	6
DomainCity	99	101	0.00%	0.00%	18	25	7
NewDentity	n/a	102	0.00%	0.00%	0	24	24
NameTree	100	103	0.00%	0.00%	10	10	0
		•	100%	100%	27,237,218	27,099,400	(137,818)

Q2 2002 CNO Registrar Market Share

Company	Ranl	<	Market S	Share	Registrat	ions	Change
Company	Q1	Q2	Q1	Q2	Q1	Q2	Net
Verisign Registrar	1	1	39.09%	33.88%	10,968,982	9,180,197	(1,788,785)
Tucows	2	2	9.85%	10.44%	2,762,917	2,830,042	67,125
Register.com	3	3	9.82%	9.95%	2,755,772	2,695,422	(60,350)
MelbournelT	5	4	5.20%	5.50%	1,458,285	1,489,761	31,476
Bulkregister	4	5	5.39%	5.20%	1,513,554	1,408,526	(105,028)
eNom	6	6	2.63%	3.63%	737,529	983,616	246,087
GoDaddy	7	7	2.61%	3.57%	733,058	967,441	234,383
DirectNIC.com	11	8	1.73%	2.13%	485,015	576,085	91,070
DotRegistrar	10	9	1.78%	2.08%	498,966	563,994	65,028
CoreNic Dotster	8	10	2.27%	2.06%	636,156	557,880	(78,276) 24,132
Schlund.de	9 12	11 12	1.87% 1.69%	2.03% 1.92%	524,943 474,731	549,075 521,548	46,817
Joker.com	13	13	1.48%	1.54%	416,181	417,655	1,474
Domain Discover	14	14	1.34%	1.45%	375,262	392,196	16,934
GANDI	15	15	1.12%	1.21%	313,340	328,568	15,228
Its Your Domain	17	16	0.87%	1.02%	243,460	277,261	33,801
OnlineNIC	21	17	0.57%	0.80%	160,305	217,089	56,784
EasySpace	16	18	0.93%	0.76%	262,198	204,829	(57,369)
Domain Bank	19	19	0.79%	0.72%	222,062	195,074	(26,988)
Stargate	20	20	0.59%	0.70%	166,675	189,608	22,933
NameSecure	18	21	0.80%	0.54%	223,654	145,131	(78,523)
Discount Domain	23	22	0.46%	0.49%	128,655	133,888	5,233
DomainPeople	22	23	0.47%	0.49%	130,943	132,569	1,626
YesNIC	24	24	0.43%	0.49%	120,935	131,824	10,889
NamesDirect	26	25	0.35%	0.43%	98,718	115,674	16,956
Paycenter	29	26	0.33%	0.43%	92,887	115,251	22,364
Names4Ever	25	27	0.42%	0.40%	117,361	108,967	(8,394)
IARegistry AIT Domains.com	28 27	28 29	0.34% 0.35%	0.38% 0.35%	96,150	102,697	6,547 (2,842)
Ascio	31	30	0.35%	0.33%	97,549 77,489	94,707 88,312	10,823
GKG.net	30	31	0.29%	0.32%	80,697	86,695	5,998
Alldomains.com	33	32	0.25%	0.30%	69,214	82,465	13,251
Name7.com	34	33	0.24%	0.29%	67,848	78,729	10,881
Doregi	32	34	0.27%	0.27%	76,402	74,287	(2,115)
Nordnet	35	35	0.21%	0.25%	60,114	66,797	6,683
EPAG	36	36	0.21%	0.24%	57,975	65,924	7,949
Active ISP	38	37	0.18%	0.21%	49,766	57,554	7,788
Tmagnic.net	40	38	0.14%	0.18%	40,621	49,001	8,380
Netpia	37	39	0.18%	0.18%	51,408	48,653	(2,755)
TotalNIC	46	40	0.10%	0.17%	28,299	46,893	18,594
dotearth	39	41	0.16%	0.15%	45,115	40,755	(4,360)
Awregistry	41	42	0.13%	0.14%		37,281	1,122
Namescout	48	43	0.10%	0.14%		37,226	10,508 3,255
Interdomain Parava.net	42 44	44 45	0.12%	0.13%	32,590	35,845	
Namebay	51	46	0.10%	0.12%	29,234	33,278	4,044 7,509
TotalRegistrations	49	46	0.09% 0.09%	0.12% 0.12%	24,928 25,872	32,437 32,113	6,241
SRSplus	56	48	0.06%	0.12 %	15,714	29,760	14,046
Catalog.com	50	49	0.09%	0.11%	24,954	29,574	4,620
SignatureDomains	43	50	0.11%	0.11%	31,521	29,413	(2,108)
PSI-Japan	45	51	0.10%	0.11%	28,833	28,598	(235)
NetNames	53	52	0.08%	0.10%	22,098	27,815	5,717
DomainInfo	47	53	0.10%	0.10%	27,847	27,137	(710)
Oleane	52	54	0.08%	0.09%	22,248	24,582	2,334
Domainsite.com	54	55	0.06%	0.08%	17,654	22,538	4,884
Directl.com	63	56	0.03%	0.07%	8,155	17,714	9,559
DomainDiscount24	59	57	0.04%	0.06%	9.880	17.149	7.269

MrDomReg.com 76 77 0.01% 0.02% 2,954 4,628 Bluehill.com 77 78 0.01% 0.02% 2,829 4,625 Namesbeyond.com 86 79 0.00% 0.02% 977 4,275 Globedom 74 80 0.01% 0.01% 3,338 3,910 123Registration 79 81 0.01% 0.01% 2,385 3,666 Pair Networks n/a 82 0.00% 0.01% 0 3,345 Domaindomain.com 78 83 0.01% 0.01% 2,445 2,445 DomReg n/a 84 0.00% 0.01% 0 2,353 InterAccess 80 85 0.01% 0.01% 2,349 2,319 NameSystem 93 86 0.00% 0.01% 1,226 2,166 Virtual Internet 81 88 0.01% 0.01% 1,226 2,166 Virtual Internet 81 </th <th>3,298 572 1,281 3,345 0 2,353 (30) 2,130 940 (4) 162 (3) 1,507 1,290 848 (150) (4) 145 151 54 47 10 24 0</th>	3,298 572 1,281 3,345 0 2,353 (30) 2,130 940 (4) 162 (3) 1,507 1,290 848 (150) (4) 145 151 54 47 10 24 0
MrDomReg.com 76 77 0.01% 0.02% 2,954 4,628 Bluehill.com 77 78 0.01% 0.02% 2,829 4,625 Namesbeyond.com 86 79 0.00% 0.02% 977 4,275 Globedom 74 80 0.01% 0.01% 3,338 3,910 123Registration 79 81 0.01% 0.01% 2,385 3,666 Pair Networks n/a 82 0.00% 0.01% 0 3,345 Domaindomain.com 78 83 0.01% 0.01% 0 2,353 InterAccess 80 85 0.01% 0.01% 0 2,353 InterAccess 80 85 0.01% 0.01% 149 2,279 RGNames.com 85 87 0.00% 0.01% 1,226 2,166 Virtual Internet 81 88 0.01% 0.01% 1,808 1,970 Nominalia 83	3,298 572 1,281 3,345 0 2,353 (30) 2,130 940 (4) 162 (3) 1,507 1,290 848 (150) (4) 145 151 54 47 10 24
MrDomReg.com 76 77 0.01% 0.02% 2,954 4,628 Bluehill.com 77 78 0.01% 0.02% 2,829 4,625 Namesbeyond.com 86 79 0.00% 0.02% 977 4,275 Globedom 74 80 0.01% 0.01% 3,338 3,910 123Registration 79 81 0.01% 0.01% 2,385 3,666 Pair Networks n/a 82 0.00% 0.01% 2,385 3,666 Pair Networks n/a 82 0.00% 0.01% 0 3,345 Domaindomain.com 78 83 0.01% 0.01% 2,445 2,445 DomReg n/a 84 0.00% 0.01% 2,349 2,319 NameSystem 93 86 0.00% 0.01% 149 2,279 RGNames.com 85 87 0.00% 0.01% 1,226 2,166 Virtual Internet 81 </td <td>3,298 572 1,281 3,345 0 2,353 (30) 2,130 940 (4) 162 (3) 1,507 1,290 848 (150) (4) 145 151 54 47 10</td>	3,298 572 1,281 3,345 0 2,353 (30) 2,130 940 (4) 162 (3) 1,507 1,290 848 (150) (4) 145 151 54 47 10
MrDomReg.com 76 77 0.01% 0.02% 2,954 4,628 Bluehill.com 77 78 0.01% 0.02% 2,829 4,625 Namesbeyond.com 86 79 0.00% 0.02% 977 4,275 Globedom 74 80 0.01% 0.01% 3,338 3,910 123Registration 79 81 0.01% 0.01% 2,385 3,666 Pair Networks n/a 82 0.00% 0.01% 0 3,345 Domaindomain.com 78 83 0.01% 0.01% 2,445 2,445 DomReg n/a 84 0.00% 0.01% 2,349 2,319 NameSystem 93 86 0.00% 0.01% 1,49 2,279 RGNames.com 85 87 0.00% 0.01% 1,226 2,166 Virtual Internet 81 88 0.01% 0.01% 1,808 1,970 Nominalia 83	3,298 572 1,281 3,345 0 2,353 (30) 2,130 940 (4) 162 (3) 1,507 1,290 848 (150) (4) 145 151 54 47
MrDomReg.com 76 77 0.01% 0.02% 2,954 4,628 Bluehill.com 77 78 0.01% 0.02% 2,829 4,625 Namesbeyond.com 86 79 0.00% 0.02% 977 4,275 Globedom 74 80 0.01% 0.01% 3,338 3,910 123Registration 79 81 0.01% 0.01% 2,385 3,666 Pair Networks n/a 82 0.00% 0.01% 0 3,345 Domaindomain.com 78 83 0.01% 0.01% 0 2,345 DomReg n/a 84 0.00% 0.01% 0 2,353 InterAccess 80 85 0.01% 0.01% 2,349 2,319 NameSystem 93 86 0.00% 0.01% 1,226 2,166 Virtual Internet 81 88 0.01% 0.01% 1,808 1,970 Nominalia 83	3,298 572 1,281 3,345 0 2,353 (30) 2,130 940 (4) 162 (3) 1,098 1,507 1,290 848 (150) (4) 145 151 54
MrDomReg.com 76 77 0.01% 0.02% 2,954 4,628 Bluehill.com 77 78 0.01% 0.02% 2,829 4,625 Namesbeyond.com 86 79 0.00% 0.02% 977 4,275 Globedom 74 80 0.01% 0.01% 3,338 3,910 123Registration 79 81 0.01% 0.01% 2,385 3,666 Pair Networks n/a 82 0.00% 0.01% 0 3,345 Domaindomain.com 78 83 0.01% 0.01% 2,445 2,445 DomReg n/a 84 0.00% 0.01% 2,349 2,319 NameSystem 93 86 0.00% 0.01% 1,226 2,166 Virtual Internet 81 88 0.01% 0.01% 1,226 2,166 Virtual Internet 81 88 0.01% 0.01% 1,808 1,970 Nominalia 83	3,298 572 1,281 3,345 0 2,353 (30) 2,130 940 (4) 162 (3) 1,098 1,507 1,290 848 (150) (4) 145 151
MrDomReg.com 76 77 0.01% 0.02% 2,954 4,628 Bluehill.com 77 78 0.01% 0.02% 2,829 4,625 Namesbeyond.com 86 79 0.00% 0.02% 977 4,275 Globedom 74 80 0.01% 0.01% 3,338 3,910 123Registration 79 81 0.01% 0.01% 2,385 3,666 Pair Networks n/a 82 0.00% 0.01% 0 3,345 Domaindomain.com 78 83 0.01% 0.01% 2,445 2,445 DomReg n/a 84 0.00% 0.01% 2,349 2,319 NameSystem 93 86 0.00% 0.01% 1,226 2,166 Virtual Internet 81 88 0.01% 0.01% 1,226 2,146 Web Express 84 89 0.01% 0.01% 1,808 1,970 Nominalia 83	3,298 572 1,281 3,345 0 2,353 (30) 2,130 940 (4) 162 (3) 1,098 1,507 1,290 848 (150) (4) 145
MrDomReg.com 76 77 0.01% 0.02% 2,954 4,628 Bluehill.com 77 78 0.01% 0.02% 2,829 4,625 Namesbeyond.com 86 79 0.00% 0.02% 977 4,275 Globedom 74 80 0.01% 0.01% 3,338 3,910 123Registration 79 81 0.01% 0.01% 2,385 3,666 Pair Networks n/a 82 0.00% 0.01% 0 3,345 Domaindomain.com 78 83 0.01% 0.01% 0 3,345 DomReg n/a 84 0.00% 0.01% 2,445 2,445 InterAccess 80 85 0.01% 0.01% 2,349 2,319 NameSystem 93 86 0.00% 0.01% 1,226 2,166 Virtual Internet 81 88 0.01% 0.01% 1,808 1,970 Nominalia 83	3,298 572 1,281 3,345 0 2,353 (30) 2,130 940 (4) 162 (3) 1,098 1,507 1,290 848 (150) (4)
MrDomReg.com 76 77 0.01% 0.02% 2,954 4,628 Bluehill.com 77 78 0.01% 0.02% 2,829 4,625 Namesbeyond.com 86 79 0.00% 0.02% 977 4,275 Globedom 74 80 0.01% 0.01% 3,338 3,910 123Registration 79 81 0.01% 0.01% 2,385 3,666 Pair Networks n/a 82 0.00% 0.01% 0 3,345 Domaindomain.com 78 83 0.01% 0.01% 0 3,345 Domaindomain.com 78 83 0.01% 0.01% 0 2,345 Domaindomain.com 78 83 0.01% 0.01% 0 2,353 InterAccess 80 85 0.01% 0.01% 2,349 2,319 NameSystem 93 86 0.00% 0.01% 1,226 2,166 Virtual Internet 81<	3,298 572 1,281 3,345 0 2,353 (30) 2,130 940 (4) 162 (3) 1,098 1,507 1,290 848 (150)
MrDomReg.com 76 77 0.01% 0.02% 2,954 4,628 Bluehill.com 77 78 0.01% 0.02% 2,829 4,625 Namesbeyond.com 86 79 0.00% 0.02% 977 4,275 Globedom 74 80 0.01% 0.01% 3,338 3,910 123Registration 79 81 0.01% 0.01% 2,385 3,666 Pair Networks n/a 82 0.00% 0.01% 0 3,345 Domaindomain.com 78 83 0.01% 0.01% 0 3,345 DomReg n/a 84 0.00% 0.01% 0 2,345 InterAccess 80 85 0.01% 0.01% 0 2,353 NameSystem 93 86 0.00% 0.01% 1,49 2,279 RGNames.com 85 87 0.00% 0.01% 1,226 2,166 Virtual Internet 81 <t< td=""><td>3,298 572 1,281 3,345 0 2,353 (30) 2,130 940 (4) 162 (3) 1,098 1,507 1,290 848</td></t<>	3,298 572 1,281 3,345 0 2,353 (30) 2,130 940 (4) 162 (3) 1,098 1,507 1,290 848
MrDomReg.com 76 77 0.01% 0.02% 2,954 4,628 Bluehill.com 77 78 0.01% 0.02% 2,829 4,625 Namesbeyond.com 86 79 0.00% 0.02% 977 4,275 Globedom 74 80 0.01% 0.01% 3,338 3,910 123Registration 79 81 0.01% 0.01% 2,385 3,666 Pair Networks n/a 82 0.00% 0.01% 0 3,345 Domaindomain.com 78 83 0.01% 0.01% 0 3,345 DomReg n/a 84 0.00% 0.01% 0 2,353 InterAccess 80 85 0.01% 0.01% 2,349 2,319 NameSystem 93 86 0.00% 0.01% 149 2,279 RGNames.com 85 87 0.00% 0.01% 1,226 2,166 Virtual Internet 81 88 0.01% 0.01% 1,808 1,970 Nominalia <td< td=""><td>3,298 572 1,281 3,345 0 2,353 (30) 2,130 940 (4) 162 (3) 1,098 1,507 1,290</td></td<>	3,298 572 1,281 3,345 0 2,353 (30) 2,130 940 (4) 162 (3) 1,098 1,507 1,290
MrDomReg.com 76 77 0.01% 0.02% 2,954 4,628 Bluehill.com 77 78 0.01% 0.02% 2,829 4,625 Namesbeyond.com 86 79 0.00% 0.02% 977 4,275 Globedom 74 80 0.01% 0.01% 3,338 3,910 123Registration 79 81 0.01% 0.01% 2,385 3,666 Pair Networks n/a 82 0.00% 0.01% 0 3,345 Domaindomain.com 78 83 0.01% 0.01% 0 3,345 DomReg n/a 84 0.00% 0.01% 0 2,353 InterAccess 80 85 0.01% 0.01% 2,349 2,319 NameSystem 93 86 0.00% 0.01% 1,226 2,166 Virtual Internet 81 88 0.01% 0.01% 1,808 1,970 Nominalia 83	3,298 572 1,281 3,345 0 2,353 (30) 2,130 940 (4) 162 (3) 1,098 1,507
MrDomReg.com 76 77 0.01% 0.02% 2,954 4,628 Bluehill.com 77 78 0.01% 0.02% 2,829 4,625 Namesbeyond.com 86 79 0.00% 0.02% 977 4,275 Globedom 74 80 0.01% 0.01% 3,338 3,910 123Registration 79 81 0.01% 0.01% 2,385 3,666 Pair Networks n/a 82 0.00% 0.01% 0 3,345 Domaindomain.com 78 83 0.01% 0.01% 0 3,345 DomReg n/a 84 0.00% 0.01% 0 2,345 InterAccess 80 85 0.01% 0.01% 0 2,353 InterAccess 80 85 0.01% 0.01% 2,349 2,319 NameSystem 93 86 0.00% 0.01% 1,226 2,166 Virtual Internet 81 <	3,298 572 1,281 3,345 0 2,353 (30) 2,130 940 (4) 162 (3) 1,098
MrDomReg.com 76 77 0.01% 0.02% 2,954 4,628 Bluehill.com 77 78 0.01% 0.02% 2,829 4,625 Namesbeyond.com 86 79 0.00% 0.02% 977 4,275 Globedom 74 80 0.01% 0.01% 3,338 3,910 123Registration 79 81 0.01% 0.01% 2,385 3,666 Pair Networks n/a 82 0.00% 0.01% 0 3,345 Domaindomain.com 78 83 0.01% 0.01% 2,445 2,445 DomReg n/a 84 0.00% 0.01% 0 2,353 InterAccess 80 85 0.01% 0.01% 2,349 2,319 NameSystem 93 86 0.00% 0.01% 1,226 2,166 Virtual Internet 81 88 0.01% 0.01% 1,808 1,970 Nominalia 83	3,298 572 1,281 3,345 0 2,353 (30) 2,130 940 (4) 162
MrDomReg.com 76 77 0.01% 0.02% 2,954 4,628 Bluehill.com 77 78 0.01% 0.02% 2,829 4,625 Namesbeyond.com 86 79 0.00% 0.02% 977 4,275 Globedom 74 80 0.01% 0.01% 3,338 3,910 123Registration 79 81 0.01% 0.01% 2,385 3,666 Pair Networks n/a 82 0.00% 0.01% 0 3,345 Domaindomain.com 78 83 0.01% 0.01% 2,445 2,445 DomReg n/a 84 0.00% 0.01% 0 2,353 InterAccess 80 85 0.01% 0.01% 2,349 2,319 NameSystem 93 86 0.00% 0.01% 1,49 2,279 RGNames.com 85 87 0.00% 0.01% 1,226 2,166 Virtual Internet 81	3,298 572 1,281 3,345 0 2,353 (30) 2,130 940 (4)
MrDomReg.com 76 77 0.01% 0.02% 2,954 4,628 Bluehill.com 77 78 0.01% 0.02% 2,829 4,625 Namesbeyond.com 86 79 0.00% 0.02% 977 4,275 Globedom 74 80 0.01% 0.01% 3,338 3,910 123Registration 79 81 0.01% 0.01% 2,385 3,666 Pair Networks n/a 82 0.00% 0.01% 0 3,345 Domaindomain.com 78 83 0.01% 0.01% 2,445 2,445 DomReg n/a 84 0.00% 0.01% 0 2,353 InterAccess 80 85 0.01% 0.01% 2,349 2,319 NameSystem 93 86 0.00% 0.01% 1,226 2,166 Virtual Internet 81 88 0.01% 0.01% 2,146 2,142	3,298 572 1,281 3,345 0 2,353 (30) 2,130 940
MrDomReg.com 76 77 0.01% 0.02% 2,954 4,628 Bluehill.com 77 78 0.01% 0.02% 2,829 4,625 Namesbeyond.com 86 79 0.00% 0.02% 977 4,275 Globedom 74 80 0.01% 0.01% 3,338 3,910 123Registration 79 81 0.01% 0.01% 2,385 3,666 Pair Networks n/a 82 0.00% 0.01% 0 3,345 Domaindomain.com 78 83 0.01% 0.01% 2,445 2,445 DomReg n/a 84 0.00% 0.01% 0 2,353 InterAccess 80 85 0.01% 0.01% 2,349 2,319 NameSystem 93 86 0.00% 0.01% 149 2,279	3,298 572 1,281 3,345 0 2,353 (30) 2,130 940
MrDomReg.com 76 77 0.01% 0.02% 2,954 4,628 Bluehill.com 77 78 0.01% 0.02% 2,829 4,625 Namesbeyond.com 86 79 0.00% 0.02% 977 4,275 Globedom 74 80 0.01% 0.01% 3,338 3,910 123Registration 79 81 0.01% 0.01% 2,385 3,666 Pair Networks n/a 82 0.00% 0.01% 0 3,345 Domaindomain.com 78 83 0.01% 0.01% 2,445 2,445 DomReg n/a 84 0.00% 0.01% 0 2,353 InterAccess 80 85 0.01% 0.01% 2,349 2,319	3,298 572 1,281 3,345 0 2,353 (30)
MrDomReg.com 76 77 0.01% 0.02% 2,954 4,628 Bluehill.com 77 78 0.01% 0.02% 2,829 4,625 Namesbeyond.com 86 79 0.00% 0.02% 977 4,275 Globedom 74 80 0.01% 0.01% 3,338 3,910 123Registration 79 81 0.01% 0.01% 2,385 3,666 Pair Networks n/a 82 0.00% 0.01% 0 3,345 Domaindomain.com 78 83 0.01% 0.01% 2,445 2,445 DomReg n/a 84 0.00% 0.01% 0 2,353	3,298 572 1,281 3,345 0 2,353
MrDomReg.com 76 77 0.01% 0.02% 2,954 4,628 Bluehill.com 77 78 0.01% 0.02% 2,829 4,625 Namesbeyond.com 86 79 0.00% 0.02% 977 4,275 Globedom 74 80 0.01% 0.01% 3,338 3,910 123Registration 79 81 0.01% 0.01% 2,385 3,666 Pair Networks n/a 82 0.00% 0.01% 0 3,345 Domaindomain.com 78 83 0.01% 0.01% 2,445 2,445	3,298 572 1,281 3,345 0
MrDomReg.com 76 77 0.01% 0.02% 2,954 4,628 Bluehill.com 77 78 0.01% 0.02% 2,829 4,625 Namesbeyond.com 86 79 0.00% 0.02% 977 4,275 Globedom 74 80 0.01% 0.01% 3,338 3,910 123Registration 79 81 0.01% 0.01% 2,385 3,666 Pair Networks n/a 82 0.00% 0.01% 0 3,345	3,298 572 1,281 3,345
MrDomReg.com 76 77 0.01% 0.02% 2,954 4,628 Bluehill.com 77 78 0.01% 0.02% 2,829 4,625 Namesbeyond.com 86 79 0.00% 0.02% 977 4,275 Globedom 74 80 0.01% 0.01% 3,338 3,910 123Registration 79 81 0.01% 0.01% 2,385 3,666	3,298 572 1,281
MrDomReg.com 76 77 0.01% 0.02% 2,954 4,628 Bluehill.com 77 78 0.01% 0.02% 2,829 4,625 Namesbeyond.com 86 79 0.00% 0.02% 977 4,275 Globedom 74 80 0.01% 0.01% 3,338 3,910	3,298 572
MrDomReg.com 76 77 0.01% 0.02% 2,954 4,628 Bluehill.com 77 78 0.01% 0.02% 2,829 4,625 Namesbeyond.com 86 79 0.00% 0.02% 977 4,275	3,298
MrDomReg.com 76 77 0.01% 0.02% 2,954 4,628 Bluehill.com 77 78 0.01% 0.02% 2,829 4,625	
MrDomReg.com 76 77 0.01% 0.02% 2,954 4,628	
	1,796
Lastcom.com 10 10 0.01/0 0.02/0 5,555 4,650	1,674
Eastcom.com 73 76 0.01% 0.02% 3,999 4,636	637
ID Registry 71 75 0.02% 0.02% 4,359 5,386	1,027
Secura-GmbH 68 74 0.02% 0.02% 5,721 5,535	(186)
eMarkmonitor 75 73 0.01% 0.02% 3,144 5,539	2,395
Register.AOL 72 72 0.01% 0.02% 4,084 5,589	1,505
BookMyName 69 71 0.02% 0.02% 5,200 5,863	663
shop4domain.com 67 69 0.02% 0.03% 6,126 6,976 Address Creation 70 70 0.02% 0.03% 5,024 6,792	1,768
NameEngine 66 68 0.02% 0.03% 6,346 7,528 shop4domain.com 67 69 0.02% 0.03% 6,126 6,976	850
Register.it 61 67 0.03% 0.03% 8,741 8,774	33 1,182
Omnis.com 65 66 0.02% 0.03% 6,915 8,917	2,002
Nominate.net 60 65 0.03% 0.04% 9,118 10,419	1,301
DomainZoo 62 64 0.03% 0.04% 8,272 11,104	2,832
DomainRegistry 58 63 0.04% 0.04% 11,341 11,293	(48)
DomainIntellect n/a 62 0.00% 0.04% 0 12,159	12,159
Planet Domain 64 61 0.03% 0.05% 7,806 12,704	4,898
1stDomain.Net 57 60 0.05% 0.05% 13,160 13,781	621
Registration Technologies 82 59 0.01% 0.05% 1,975 14,703	12,728

State of the Domain $^{\text{\tiny TM}}$

Q2 2002

June 2002 - BIZ - Registrar Market Shares

Registrars	by Marl	ket S	hare of C	urrent F	Registrations:	BIZ / June	2002
Company	Rank		Market S	hare	Registrati	ions	Change
Company	May ,	Jun	May	Jun	May	Jun	Net
Verisign Registrar	1	1	21.79%	21.56%	147,499	150,671	3,172
Register.com	2	2	10.59%	10.48%	71,668	73,237	1,569
Tucows	3	3	8.24%	8.30%	55,785	58,049	2,264
MelbourneIT	4	4	5.93%	5.96%	40,148	41,689	1,541
Schlund.de	5	5	4.80%	4.78%	32,523	33,428	905
eNom	6	6	4.14%	4.20%	28,005	29,385	1,380
GoDaddy	7	7	3.39%	3.57%	22,967	24,986	2,019
Bulkregister	8	8	3.38%	3.37%	22,906	23,536	630
DotRegistrar	9	9	3.14%	3.10%	21,263	21,634	371
DirectNIC.com	10	10	2.90%	2.88%	19,638	20,130	492
CoreNic	11	11	2.27%	2.27%	15,377	15,878	501
Joker.com	12	12	2.20%	2.20%	14,914	15,389	475
Ascio	13	13	2.17%	2.15%	14,702	15,057	355
Dotster	14	14	1.92%	1.92%	12,989	13,402	413
SRSplus	15	15	1.81%	1.78%	12,220	12,476	256
Domain Discover	17	16	1.37%	1.37%	9,255	9,585	330
YesNIC	16	17	1.37%	1.36%	9,268	9,479	211
Virtual Internet	18	18	1.35%	1.32%	9,123	9,209	86
Name7.com	19	19	1.16%	1.15%	7,842	8,043	201
Its Your Domain	21	20	0.93%	1.04%	6,283	7,253	970
DomainDiscount24	20	21	0.96%	0.99%	6,507	6,923	416
DomainPeople	22	22	0.85%	0.83%	5,740	5,829	89
Domain Bank	23	23	0.81%	0.81%	5,484	5,663	179
EasySpace	24	24	0.71%	0.71%	4,794	4,984	190
NetNames	25	25	0.67%	0.66%	4,531	4,631	100
Alldomains.com	26	26	0.63%	0.63%	4,298	4,412	114
DomainInfo	27	27	0.62%	0.61%	4,165	4,239	74
Corporate Domains	28	28	0.58%	0.56%	3,910	3,934	24
Netpia	29	29	0.51%	0.50%	3,434	3,492	58
NameSecure	30	30	0.48%	0.50%	3,228	3,487	259
OnlineNIC	31	31	0.43%	0.44%	2,937	3,099	162
Namescout	33	32	0.43%	0.42%	2,894	2,953	59
1stDomain.Net	32	33	0.43%	0.42%	2,934	2,933	(1)
Discount Domain	35	34	0.42%	0.42%	2,813	2,922	109
Namebay	34	35	0.42%	0.41%	2,819	2,864	45
Nominalia	36	36	0.40%	0.40%	2,725	2,825	100
TotalRegistrations	37	37	0.40%	0.39%	2,706	2,749	43
Secura-GmbH	38	38	0.36%	0.35%	2,442	2,476	34
Doregi	39	39	0.34%	0.34%	2,324	2,385	61
Nordnet	40	40	0.33%	0.33%	2,256	2,296	40
NameEngine	41	41	0.32%	0.31%	2,170	2,191	21
eNameCo	42	42	0.30%	0.29%	2,029	2,046	17
000domains	43	43	0.28%	0.29%	1,910	2,012	102
Cronon	46	44	0.23%	0.28%	1,534	1,980	446
Names4Ever	44	45	0.27%	0.27%	1,818	1,873	55
eMarkmonitor	45	46	0.24%	0.23%	1,609	1,631	22
GANDI	49	47	0.17%	0.21%	1,123	1,478	355
Parava.net	47	48	0.20%	0.21%	1,387	1,477	90
BookMyName	48	49	0.17%	0.17%	1,140	1,183	43
123Registration	50	51	0.16%	0.16%	1,093	1,101	8
Directl.com	51	52	0.16%	0.16%	1,078	1,096	18
IARegistry	53	53	0.14%	0.14%	953	979	26

Bluehill.com	54	54	0.13%	0.13%	859	883	24
RegistrarsAsia.com	55	55	0.11%	0.11%	764	773	9
#1DNI	56	56	0.10%	0.10%	708	716	8
AIT Domains.com	57	57	0.10%	0.10%	661	691	30
Nominate.net	58	58	0.09%	0.09%	627	641	14
RGNames.com	59	59	0.09%	0.09%	608	620	12
Registration Technologies	60	60	0.09%	0.09%	606	600	(6)
007Names	61	61	0.08%	0.08%	574	584	10
Galcomm	62	62	0.08%	0.08%	570	579	9
SignatureDomains	63	63	0.08%	0.08%	550	561	11
PSI-Japan	64	64	0.07%	0.07%	503	517	14
Interdomain	66	65	0.07%	0.07%	485	508	23
DomainRG	65	66	0.07%	0.07%	502	505	3
ChinaDNS	67	67	0.07%	0.07%	467	490	23
dotearth	68	68	0.06%	0.06%	392	396	4
ID Registry	69	69	0.05%	0.04%	309	310	1
Internetters	70	70	0.04%	0.04%	237	285	48
Address Creation	71	71	0.02%	0.03%	166	181	15
NetSearchers, Int.	72	72	0.02%	0.02%	143	157	14
Globedom	74	73	0.02%	0.02%	132	153	21
PhillipineRegistry	73	74	0.02%	0.02%	141	148	7
DomainProcessor.com	75	75	0.02%	0.02%	120	134	14
Omnis.com	77	76	0.02%	0.02%	112	123	11
Awregistry	76	77	0.02%	0.02%	113	121	8
NamesDirect	80	78	0.01%	0.02%	56	112	56
Alice's Registry	78	79	0.01%	0.01%	100	102	2
Bondi, LLC	79	80	0.01%	0.01%	88	92	4
DomainZoo	81	81	0.01%	0.01%	46	56	10
Pair Networks	84	82	0.00%	0.01%	14	46	32
Transpac	82	83	0.01%	0.01%	39	42	3
DomainPro, Inc.	83	84	0.00%	0.00%	18	20	2
Sitename.com	84	85	0.00%	0.00%	14	15	1
Active ISP	n/a	85	0.00%	0.00%	0	15	15
TotalNIC	85	86	0.00%	0.00%	9	12	3
RegistryRegistrar	86	87	0.00%	0.00%	8	8	0
Harleyzo-USA	87	88	0.00%	0.00%	3	3	0
			100%	100%	676.974	698.965	21.991

Q2 2002

Q2 2002 - BIZ - Registrar Market Shares

0	Ran	k	Market S	Share	Registrat	tions	Change
Company	Q1	Q2	Q1	Q2	Q1 Ŭ	Q2	Net
Verisign Registrar	1	1	22.09%	21.56%	136,715	150,671	13,956
Register.com	2	2	10.78%	10.48%	66,705	73,237	6,532
Tucows	3	3	8.02%	8.30%	49,631	58,049	8,418
MelbourneIT	4	4	5.75%	5.96%	35,561	41,689	6,128
Schlund.de	5	5	4.75%	4.78%	29,361	33,428	4,067
eNom	7	6	3.80%	4.20%	23,510	29,385	5,875
GoDaddy	9	7	2.91%	3.57%	18,008	24,986	6,978
Bulkregister	6	8	3.80%	3.37%	23,526	23,536	10
DotRegistrar	8	9	3.26%	3.10%	20,171	21,634	1,463
DirectNIC.com	10	10	2.79%	2.88%	17,294	20,130	2,836
CoreNic	11	11	2.27%	2.27%	14,067	15,878	1,811
Joker.com	13	12	2.17%	2.20%	13,420	15,389	1,969
Ascio	12	13	2.19%	2.15%	13,569	15,057	1,488
Dotster	14	14	1.89%	1.92%	11,689	13,402	1,713
SRSplus	15	15	1.82%	1.78%	11,272	12,476	1,204
Domain Discover	16	16	1.38%	1.37%	8,536	9,585	1,049
YesNIC	18	17	1.33%	1.36%	8,247	9,479	1,232
Virtual Internet	17	18	1.37%	1.32%	8,499	9,209	710
Name7.com	19	19	1.02%	1.15%	6,311	8,043	1,732
Its Your Domain	23	20	0.78%	1.04%	4,832	7,253	2,421
DomainDiscount24	20	21	1.00%	0.99%	6,218	6,923	705
DomainPeople	21	22	0.86%	0.83%	5,325	5,829	504
Domain Bank	22	23	0.80%	0.81%	4,957	5,663	706
EasySpace	24	24	0.68%	0.71%	4,218	4,984	766
NetNames	26	25	0.65%	0.66%	3,996	4,631	635
Alldomains.com	27	26	0.64%	0.63%	3,970	4,412	442
DomainInfo	28	27	0.63%	0.61%	3,895	4,239	344
Corporate Domains	30	28	0.58%	0.56%	3,569	3,934	365
Netpia	31	29	0.51%	0.50%	3,176	3,492	316
NameSecure	40	30	0.37%	0.50%	2,302	3,487	1,185
OnlineNIC	36	31	0.40%	0.44%	2,478	3,099	621
Namescout	34	32	0.43%	0.42%	2,659	2,953	294
1stDomain.Net	33	33	0.48%	0.42%	2,958	2,933	(25)
Discount Domain	37	34	0.40%	0.42%	2,467	2,922	455
Namebay	35	35	0.41%	0.41%	2,509	2,864	355
Nominalia	38	36	0.39%	0.40%	2,421	2,825	404
TotalRegistrations	39	37	0.39%	0.39%	2,414	2,749	335
Secura-GmbH	41	38	0.37%	0.35%	2,263	2,476	213
Doregi	42	39	0.35%	0.34%		2,385	235
Nordnet	43	40	0.33%	0.33%	2,038	2,296	258
NameEngine	44	41	0.28%	0.31%	1,744	2,191	447
eNameCo	25	42	0.67%	0.29%	4,168	2,046	(2,122)
000domains	45	43	0.27%	0.29%	1,690	2,012	322
Cronon	52	44	0.13%	0.28%	810	1,980	1,170
Names4Ever	29	45	0.62%	0.27%	3,843	1,873	(1,970)
eMarkmonitor	46	46	0.23%	0.23%	1,423	1,631	208
GANDI	n/a	47	0.00%	0.21%	0	1,478	1,478
Parava.net	47	48	0.20%	0.21%	1,240	1,477	237
BookMyName	32	49	0.51%	0.17%	3,172	1,183	(1,989)
Catalog.com	50	50	0.51%	0.17 %	940	1,107	167
123Registration	48	51	0.13%	0.16%	1,044	1,107	57
Directl.com	49	52	0.16%	0.16%		1,096	116
		<u></u> 1	2.1070	5.1070 H		.,550	

IARegistry	51	53	0.14%	0.14%	866	979	113
Bluehill.com	53	54	0.13%	0.13%	784	883	99
RegistrarsAsia.com	54	55	0.11%	0.11%	707	773	66
#1DNI	55	56	0.11%	0.10%	690	716	26
AIT Domains.com	57	57	0.10%	0.10%	592	691	99
Nominate.net	59	58	0.09%	0.09%	569	641	72
RGNames.com	60	59	0.09%	0.09%	529	620	91
Registration Technologies	61	60	0.08%	0.09%	516	600	84
007Names	58	61	0.09%	0.08%	572	584	12
Galcomm	61	62	0.08%	0.08%	516	579	63
SignatureDomains	63	63	0.07%	0.08%	444	561	117
PSI-Japan	65	64	0.07%	0.07%	429	517	88
Interdomain	67	65	0.07%	0.07%	412	508	96
DomainRG	66	66	0.07%	0.07%	425	505	80
ChinaDNS	64	67	0.07%	0.07%	433	490	57
dotearth	56	68	0.10%	0.06%	595	396	(199)
ID Registry	62	69	0.08%	0.04%	501	310	(191)
Internetters	70	70	0.03%	0.04%	156	285	129
Address Creation	71	71	0.02%	0.03%	131	181	50
NetSearchers, Int.	78	72	0.01%	0.02%	31	157	126
Globedom	73	73	0.01%	0.02%	77	153	76
PhillipineRegistry	69	74	0.03%	0.02%	176	148	(28)
DomainProcessor.com	68	75	0.05%	0.02%	289	134	(155)
Omnis.com	72	76	0.01%	0.02%	78	123	45
Awregistry	75	77	0.01%	0.02%	74	121	47
NamesDirect	n/a	78	0.00%	0.02%	0	112	112
Alice's Registry	74	79	0.01%	0.01%	75	102	27
Bondi, LLC	76	80	0.01%	0.01%	65	92	27
DomainZoo	77	81	0.01%	0.01%	34	56	22
Pair Networks	n/a	82	0.00%	0.01%	0	46	46
Transpac	79	83	0.00%	0.01%	20	42	22
DomainPro, Inc.	81	84	0.00%	0.00%	5	20	15
Sitename.com	82	85	0.00%	0.00%	2	15	13
Active ISP	n/a	85	0.00%	0.00%	0	15	15
TotalNIC	n/a	86	0.00%	0.00%	0	12	12
RegistryRegistrar	80	87	0.00%	0.00%	7	8	1
Harleyzo-USA	83	88	0.00%	0.00%	1	3	2
			100%	100%	618,762	698,965	80,203

Q2 2002

June 2002 - INFO - Registrar Market Shares

	Rar	nk	Market S	Share	Registra	tions	Change
Company	May	Jun	May	Jun	May	Jun	Net
Verisign Registrar	1	1	15.45%	15.28%	129,200	132,078	2,878
Schlund.de	2	2	13.55%	13.81%	113,316	119,391	6,075
Tucows	3	3	8.33%	8.33%	69,665	71,973	2,308
Register.com	4	4	7.86%	7.75%	65,782	66,954	1,172
MelbournelT	5	5	4.27%	4.38%	35,680	37,889	2,209
CoreNic	6	6	4.18%	4.17%	34,925	36,025	1,100
eNom	7	7	3.70%	3.76%	30,939	32,514	1,575
DirectNIC.com	8	8	3.55%	3.50%	29,685	30,221	536
Ascio	9	9	3.53%	3.47%	29,508	29,962	454
Joker.com	10	9	3.51%	3.47%	29,343	29,962	619
Bulkregister	11	10	2.92%	2.91%	24,454	25,158	704
GoDaddy	12	11	2.48%	2.57%	20,750	22,174	1,424
Misc	13	12	2.06%	2.02%	17,212	17,437	225
EPAG	14	13	1.43%	1.39%	11,956	12,046	90
DomainDiscount24	15	14	1.28%	1.27%	10,725	10,950	225
SRSplus	17	15	1.18%	1.24%	9,863	10,741	878
Dotster	16	16	1.20%	1.19%	9,996	10,304	308
Its Your Domain	20	17	1.08%	1.17%	9,067	10,151	1,084
DomainPeople	18	18	1.13%	1.11%	9,491	9,598	107
Domain Bank	19	19	1.10%	1.08%	9,171	9,295	124
GANDI	21	20	0.93%	0.96%	7,782	8,259	477
Domain Discover	22	21	0.88%	0.88%	7,344	7,575	231
Virtual Internet	23	22	0.86%	0.84%	7,205	7,266	61
EasySpace	24	23	0.84%	0.82%	7,001	7,055	54
TotalRegistrations	25	24	0.78%	0.76%	6,487	6,572	85
DotRegistrar	26	25	0.60%	0.61%	4,996	5,277	281
Discount Domain	28	26	0.57%	0.58%	4,790	4,988	198
DomainInfo	27	27	0.58%	0.57%	4,858	4,941	83
YesNIC	29	28	0.57%	0.56%	4,773	4,841	68
Alldomains.com	30	29	0.55%	0.54%	4,571	4,641	70
Secura-GmbH	31	30	0.53%	0.52%	4,444	4,478	34
NetNames	32	31	0.49%	0.49%	4,127	4,231	104
dotearth	33	32	0.48%	0.47%	4,056	4,051	(5)
Name7.com	34	33	0.46%	0.46%	3,889	3,991	102
Cronon	39	34	0.37%	0.46%	3,054	3,959	905
Globedom	35	35	0.45%	0.44%	3,764	3,828	64
1stDomain.Net	36	36	0.44%	0.43%	3,716	3,720	4
NameSecure	37	37	0.42%	0.43%	3,516	3,714	198
Nordnet	38	38	0.42%	0.41%	3,482	3,516	34
eNameCo	40	39	0.36%	0.35%	3,027	3,032	5
Nominalia	41	40	0.35%	0.35%	2,910	2,993	83
Namebay	42	41	0.34%	0.34%	2,879	2,947	68
Parava.net	43	42	0.27%	0.28%	2,299	2,429	130
OnlineNIC	45	43	0.27%	0.27%	2,227	2,339	112
Namescout	44	44	0.27%	0.27%	2,275	2,320	45
NameEngine	46	45	0.23%	0.22%	1,898	1,898	0
Names4Ever	47	46	0.22%	0.22%	1,845	1,870	25
eMarkmonitor	48	47	0.20%	0.19%	1,655	1,657	2
Registration Technologies	49	48	0.19%	0.19%	1,617	1,614	(3)
Netpia	50	49	0.17%	0.16%	1,401	1,420	19
Doregi	51	50	0.16%	0.16%	1,346	1,358	12
000domains	52	51	0.15%	0.16%	1,281	1,347	66

			100%	100%	836,418	864,437	28,019
Namesbeyond.com	86	83	0.00%	0.00%	1	1	0
Transpac	85	82	0.00%	0.00%	17	22	5 0
DomainRegistry Transpage	83	82	0.00%	0.00%	22	22	0
Sitename.com	82	81	0.01%	0.00%	42	42	0
Pair Networks	84	80	0.00%	0.01%	21	49	28
TotalNIC	80	79	0.01%	0.01%	49	53	4
Internetters	81	78	0.01%	0.01%	47	78 78	31
Active ISP	79	77	0.01%	0.01%	67	90	23
DomainPro, Inc.	78	76	0.01%	0.01%	97	97	0
Omnis.com	77	75	0.02%	0.02%	162	181	19
Address Creation	76	74	0.02%	0.02%	192	209	17
BookMyName	75	74	0.02%	0.02%	198	209	11
Alice's Registry	74	73	0.03%	0.02%	214	214	0
Awregistry	73	72	0.03%	0.03%	267	276	9
BestRegistrar	71	71	0.03%	0.03%	289	290	1
Corporate Domains	72	70	0.03%	0.03%	281	294	13
Galcomm	70	69	0.04%	0.04%	302	304	2
Nominate.net	69	68	0.05%	0.05%	394	396	2
007Names	68	67	0.05%	0.05%	424	429	5
AAAQ.com	67	66	0.06%	0.06%	499	492	(7)
RegistrarsAsia.com	66	65	0.06%	0.06%	529	549	20
123Registration	64	64	0.07%	0.07%	585	587	2
Bluehill.com	65	63	0.07%	0.07%	579	596	17
Catalog.com	63	62	0.07%	0.07%	608	638	30
Interdomain	62	61	0.08%	0.08%	669	685	16
RGNames.com	61	60	0.08%	0.08%	702	706	4
PSI-Japan	60	59	0.09%	0.09%	740	749	9
ID Registry	59	58	0.10%	0.10%	848	847	(1)
AIT Domains.com	58	57	0.11%	0.11%	924	939	15
SignatureDomains	57	56	0.11%	0.11%	940	950	10
Directl.com	56	55	0.12%	0.11%	970	982	12
DomainZoo	55	54	0.13%	0.12%	1,066	1,073	7
#1DNI NamesDirect	53 54	52 53	0.15% 0.14%	0.15% 0.14%	1,266 1,164	1,270 1,168	4

Q2 2002

Q2 2002 - INFO - Registrar Market Shares

C	Ranl	k	Market S	Share	Registratio	ns	Change
Company	Q1	Q2	Q1	Q2	Q1	Q2	Net
Verisign Registrar	1	1	15.84%	15.28%	123,004	132,078	9,074
Schlund.de	2	2	13.39%	13.81%	104,032	119,391	15,359
Tucows	3	3	8.53%	8.33%		71,973	5,722
Register.com	4	4	8.05%	7.75%		66,954	4,399
MelbourneIT	6	5	4.28%	4.38%		37,889	4,665
CoreNic	5	6	4.36%	4.17%	33,825	36,025	2,200
eNom	10	7	3.38%	3.76%		32,514	6,224
DirectNIC.com	8	8	3.67%	3.50%		30,221	1,725
Ascio	7	9	3.69%	3.47%		29,962	1,297
Joker.com	9	9	3.58%	3.47%	27,806	29,962	2,156
Bulkregister	11	10	3.09%	2.91%	24,032	25,158	1,126
GoDaddy	12	11	2.20%	2.57%		22,174	5,083
Misc	25	12	0.69%	2.02%	5,353	17,437	12,084
EPAG	13	13	1.55%	1.39%		12,046	11
DomainDiscount24	14	14	1.31%	1.27%	10,144	10,950	806
SRSplus	17	15	1.18%	1.24%	9,149	10,741	1,592
Dotster	16	16	1.18%	1.19%		10,304	1,136
ItsYourDomain	19	17	0.96%	1.17%	7,436	10,151	2,715
DomainPeople	15	18	1.19%	1.11%	9,273	9,598	325
Domain Bank	18	19	1.17%	1.08%	9,065	9,295	230
GANDI	23	20	0.86%	0.96%	6,706	8,259	1,553
Domain Discover	22	21	0.87%	0.88%	6,757	7,575	818
Virtual Internet	20	22	0.93%	0.84%	7,237	7,266	29
EasySpace	21	23	0.87%	0.82%	6,789	7,055	266
TotalRegistrations	24	24	0.81%	0.76%	6,299	6,572	273
DotRegistrar	29	25	0.56%	0.61%	4,373	5,277	904
Discount Domain	31	26	0.55%	0.58%	4,305	4,988	683
DomainInfo	28	27	0.60%	0.57%	4,688	4,941	253
YesNIC	27	28	0.61%	0.56%	4,728	4,841	113
Alldomains.com	26	29	0.61%	0.54%	4,745	4,641	(104)
Secura-GmbH	30	30	0.56%	0.52%	4,364	4,478	114
NetNames	33	31	0.52%	0.49%	4,023	4,231	208
dotearth	32	32	0.52%	0.47%	4,033	4,051	18
Name7.com	36	33	0.46%	0.46%	3,571	3,991	420
Cronon	49	34	0.21%	0.46%	1,597	3,959	2,362
Globedom	35	35	0.48%	0.44%	3,694	3,828	134
1stDomain.Net	34	36	0.49%	0.43%	3,837	3,720	(117)
NameSecure	38	37	0.43%	0.43%	3,303	3,714	411
Nordnet	37	38	0.46%	0.41%		3,516	(30)
eNameCo	39	39	0.38%	0.35%		3,032	49
Nominalia	41	40	0.34%	0.35%	2,643	2,993	350
Namebay	40	41	0.35%	0.34%	2,748	2,947	199
Parava.net	42	42	0.28%	0.28%	2,203	2,429	226
OnlineNIC	44	43	0.26%	0.27%	2,001	2,339	338
Namescout	43	44	0.28%	0.27%	2,187	2,320	133
NameEngine	45	45	0.25%	0.22%	1,932	1,898	(34)
Names4Ever	46	46	0.23%	0.22%	1,760	1,870	110
eMarkmonitor	47	47	0.22%	0.19%	1,685	1,657	(28)
Registration Technologies	48	48	0.21%	0.19%	1,619	1,614	(5)
Netpia	50	49	0.18%	0.16%	1,388	1,420	32
Doregi	51	50	0.17%	0.16%	1,325	1,358	33
000domains	54	51	0.14%	0.16%	1,122	1,347	225

State of the Domain $^{\mathsf{m}}$

			100%	100%	776,689	864,437	87,748
INamezero	60	n/a	0.10%	0.00%	787	0	(787)
Namesbeyond.com NameZero	n/a	83	0.00%	0.00%	0	1	1 (787)
Transpac	83	82	0.00%	0.00%	4	22	18
DomainRegistry	82	82	0.00%	0.00%	25	22	(3)
Sitename.com	80	81	0.01%	0.00%	54	42	(12)
Pair Networks	n/a	80	0.00%	0.01%	0	49	49
TotalNIC	81	79	0.00%	0.01%	27	53	26
Internetters	83	78	0.00%	0.01%	4	78	74
Active ISP	84	77	0.00%	0.01%	1	90	89
DomainPro, Inc.	79	76	0.01%	0.01%	100	97	(3)
Omnis.com	78	75	0.02%	0.02%	127	181	54
BookMyName	77	74	0.02%	0.02%	128	209	81
Address Creation	76	74	0.02%	0.02%	168	209	41
Alice's Registry	75	73	0.03%	0.02%	237	214	(23)
Awregistry	74	72	0.03%	0.03%	238	276	38
BestRegistrar	72	71	0.03%	0.03%	265	290	25
Corporate Domains	73	70	0.03%	0.03%	262	294	32
Galcomm	71	69	0.04%	0.04%	309	304	(5)
Nominate.net	70	68	0.05%	0.05%	386	396	10
007Names	69	67	0.05%	0.05%	419	429	10
AAAQ.com	66	66	0.07%	0.06%	533	492	(41)
RegistrarsAsia.com	68	65	0.07%	0.06%	509	549	40
123Registration	65	64	0.07%	0.07%	573	587	14
Bluehill.com	64	63	0.07%	0.07%	578	596	18
Catalog.com	67	62	0.07%	0.07%	531	638	107
Interdomain	63	61	0.08%	0.08%	593	685	92
RGNames.com	61	60	0.10%	0.08%	773	706	(67)
PSI-Japan	62	59	0.10%	0.09%	759	749	(10)
ID Registry	56	58	0.12%	0.10%	946	847	(99)
AIT Domains.com	58	57	0.12%	0.11%	895	939	44
SignatureDomains	59	56	0.11%	0.11%	836	950	114
Directl.com	57	55	0.12%	0.12%	899	982	83
DomainZoo	55	54	0.14%	0.12%	1,065	1,073	8
#1DNI NamesDirect	53 52	52 53	0.16% 0.17%	0.15% 0.14%	1,261 1,312	1,270 1,168	9 (144)

State of the Domain $^{\text{\tiny TM}}$

Q2 2002

June 2002 - NAME - Registrar Market Shares

Company	Rar	nk	Market S	Share	Registra	ations	Change	Email	Total
Company	May	Jun	May	Jun	May	Jun	Net	Addresses	NameSpace
Register.com	2	1	22.56%	22.64%	16,993	17,531	538	17,472	
Verisign Registrar	1	2	23.18%	22.62%	17,461	17,517	56	18,046	
GoDaddy	3	3	9.03%	9.03%	6,799	6,990	191	1,668	8,658
MelbournelT	5	4	6.42%	6.97%	4,834	5,401	567	0	5,401
SRSplus	4	5	6.44%	6.31%	4,851	4,887	36	4,958	9,845
Ascio	7	6	4.12%	4.09%	3,105	3,165	60	1,804	4,969
Alldomains.com	6	7	4.16%	4.08%	3,134	3,159	25	3,164	6,323
Tucows	9	8	2.79%	2.98%	2,098	2,306	208	2,161	4,467
Namescout	8	9	2.87%	2.79%	2,159	2,164	5	465	2,629
DirectNIC.com	10	10	1.98%	1.92%	1,490	1,490	0	88	1,578
Bulkregister	11	11	1.56%	1.58%	1,175	1,221	46	150	1,371
YesNIC	12	12	1.40%	1.40%	1,056	1,087	31	841	1,928
DomainPeople	13	13	1.37%	1.34%	1,035	1,035	0	872	· ·
Discount Domain	15	14	1.27%	1.29%	959	1,002	43	690	1,692
Dotster	14	15	1.30%	1.27%	978	983	5	1,001	1,984
TotalRegistrations	16	16	1.02%	1.01%	766	781	15	660	1,441
123Registration	17	17	0.90%	0.88%	681	682	1	401	1,083
CoreNic	18	18	0.71%	0.70%	532	545	13	479	1,024
DomainDiscount24	20	19	0.62%	0.69%	468	533	65	436	969
1stDomain.Net	19	20	0.64%	0.63%	485	485	0	4	489
NameEngine	21	21	0.52%	0.59%	389	458	69	271	729
Nominalia	24	22	0.44%	0.45%	332	352	20	349	701
EasySpace	22	23	0.46%	0.45%	345	349	4	0	349
Domain Discover	23	24	0.44%	0.43%	333	333	0	131	464
OnlineNIC	25	25	0.37%	0.39%	278	303	25	1	304
NetNames	26	26	0.37%	0.36%	277	280	3	275	555
Name7.com	27	27	0.36%	0.35%	269	269	0	222	491
DotRegistrar	28	28	0.34%	0.34%	256	261	5	35	296
Names4Ever	29	29	0.29%	0.28%	218	218	0	0	218
DomainProcessor.com	30	30	0.28%	0.27%	211	211	0	126	337
Secura-GmbH	31	31	0.27%	0.27%	203	206	3	31	237
Internetters	32	32	0.24%	0.24%	182	186	4	176	
Netpia	33	33	0.22%	0.22%	169	170	1	115	
ID Registry	34	34	0.22%	0.21%	162	162	0	119	
BookMyName	35	35	0.21%	0.21%	157	160	3	146	306
Registration Technologies	36	36	0.16%	0.16%	121	121	0	101	222
eMarkmonitor	37	37	0.14%	0.14%	106	106	0	0	106
Namebay	38	38	0.10%	0.13%	77	99	22	97	196
Global Name Registry	39	39	0.09%	0.13%	68	68	0	37	68
Cronon	n/a	40	0.00%	0.05%	0	49	49	30	79
Doregi	40	41	0.05%	0.05%	37	37	0	0	37
Catalog.com	42	41	0.03%	0.05%	32	37	5	33	
eNom	41	42	0.04%	0.03 %	33	33	0	1	34
Interdomain	43	43	0.04%	0.00%	3	3	0	0	3
007Names	43	43	0.00%	0.00%	3	3	0		3
	II 73	د-	0.0070	0.00 /6	3	3	O		1
		Г	100%	100%	75,320	77,438	2.118	57.619	55,501
L			10070	10070	15.320	11,430	4.110	57.019	00,001

State of the Domain $^{\mathsf{TM}}$

Q2 2002

Q2 2002 - NAME - Registrar Market Shares

Company	Rank		Market Share		Registration	Registrations		Email
Company	Q1	Q2	Q1	Q2	Q1	Q2	Net	Addresses
Register.com	2	1	23.05%	22.64%	15,814	17,531	1,717	17,472
Verisign Registrar	1	2	23.56%	22.62%	16,162	17,517	1,355	18,046
GoDaddy	3	3	9.27%	9.03%	6,358	6,990	632	1,668
MelbournelT	5	4	5.76%	6.97%	3,950	5,401	1,451	0
SRSplus	4	5	6.57%	6.31%	4,508	4,887	379	4,958
Ascio	6	6	4.38%	4.09%	3,002	3,165	163	3,164
Alldomains.com	7	7	3.97%	4.08%	2,724	3,159	435	1,804
Tucows	9	8	2.72%	2.98%	1,868	2,306	438	2,161
Namescout	8	9	2.96%	2.79%	2,033	2,164	131	465
DirectNIC.com	10	10	2.05%	1.92%	1,405	1,490	85	88
Bulkregister	11	11	1.58%	1.58%	1,086	1,221	135	150
YesNIC	12	12	1.50%	1.40%	1,032	1,087	55	841
DomainPeople	13	13	1.44%	1.34%	987	1,035	48	872
Discount Domain	17	14	0.77%	1.29%	530	1,002	472	690
Dotster	14	15	1.34%	1.27%	917	983	66	660
TotalRegistrations	15	16	1.01%	1.01%	690	781	91	401
123Registration	16	17	0.98%	0.88%	669	682	13	1,001
CoreNic	18	18	0.69%	0.70%	471	545	74	479
DomainDiscount24	20	19	0.59%	0.69%	404	533	129	436
1stDomain.Net	19	20	0.68%	0.63%	469	485	16	4
NameEngine	21	21	0.57%	0.59%	389	458	69	271
Nominalia	23	22	0.47%	0.45%	323	352	29	0
EasySpace	24	23	0.46%	0.45%	316	349	33	131
Domain Discover	22	24	0.47%	0.43%	324	333	9	349
OnlineNIC	36	25	0.16%	0.39%	108	303	195	275
NetNames	25	26	0.39%	0.36%	266	280	14	126
Name7.com	31	27	0.20%	0.35%	140	269	129	31
DotRegistrar	34	28	0.19%	0.34%	133	261	128	176
Names4Ever	32	29	0.20%	0.28%	139	218	79	119
DomainProcessor.com	26	30	0.30%	0.27%	204	211	7	115
Secura-GmbH	27	31	0.26%	0.27%	178	206	28	222
Internetters	28	32	0.24%	0.24%	162	186	24	0
Netpia	30	33	0.23%	0.22%	155	170	15	146
ID Registry	29	34	0.23%	0.21%	157	162	5	35
BookMyName	33	35	0.20%	0.21%	138	160	22 0	101
Registration Technologies eMarkmonitor	35 37	36 37	0.18%	0.16% 0.14%	121 106	121 106	0	1 0
		-	0.15%				44	U
Namebay Global Name Registry	39 38	38 39	0.08% 0.09%	0.13% 0.09%	55 62	99 68	6	97
Cronon	38 n/a	39 40	0.09%	0.09%	62 0	49	49	97
Catalog.com	1 1/a 41	40	0.00%	0.06%	12	37	25	33
Doregi	n/a	41	0.02%	0.05%	0	37	37	1
eNom	11/a 40	41	0.00%	0.05%	33	37	0	0
Interdomain	40 42	42	0.05%	0.04%	3	33	0	U
007Names	42	43	0.00%	0.00%	3	3	0	
oo mannos	II 42	43	0.00%	0.00%	S	3	0	
		Ī	100%	100%	68,606	77,438	8,832	57,589

Editor's note: Total namespace is not provided for the quarter, as the data used to calculate that figure was not available for each month of the quarter.

Q2 2002

June 2002 - US ccTLD - Registrar Market Shares

Company	Rank		Market S	hare	Registrations		Change
	May	Jun	May	Jun	May	Jun	Net
GoDaddy	1	1	17.87%	17.81%	42,451	47,950	5,499
Register.com	2	2	13.76%	13.67%	32,687	36,810	4,123
Verisign Registrar	3	3	10.41%	11.68%	24,728	31,441	6,713
eNom	4	4	8.97%	8.92%	21,303	24,025	2,722
DirectNIC.com	5	5	5.94%	5.78%	14,118	15,562	1,444
Tucows	6	6	4.31%	4.39%	10,247	11,810	1,563
Bulkregister	7	7	4.12%	3.96%	9,794	10,665	871
000domains	8	8	2.88%	2.71%	6,837	7,306	469
DotRegistrar	10	9	2.67%	2.51%	6,334	6,767	433
OfficialUSDomains	9	10	2.77%	2.49%	6,587	6,696	109
Namescout	11	11	2.65%	2.37%	6,288	6,381	93
ItsYourDomain	14	12	1.51%	2.16%	3,589	5,827	2,238
Encirca	12	13	2.35%	2.15%	5,578	5,777	199
Dotster	13	14	1.71%	1.77%	4,061	4,755	694
MelbournelT	19	15	1.03%	1.54%	2,439	4,146	1,707
Ascio	15	16	1.45%	1.42%	3,455	3,823	368
ABRproducts	17	17	1.24%	1.14%	2,937	3,074	137
eMarkmonitor	16	18	1.25%	1.10%	2,960	2,974	14
Alldomains.com	18	19	1.12%	1.03%	2,655	2,765	110
Virtual Internet	20	20	0.99%	0.87%	2,347	2,348	1
DomainProcessor.com	21	21	0.90%	0.82%	2,131	2,209	78
Domain Discover	23	22	0.67%	0.79%	1,581	2,135	554
OnlineNIC	22	23	0.72%	0.69%	1,720	1,865	145
Domain Bank	24	24	0.64%	0.60%	1,511	1,609	98
DomainDiscount24	25	25	0.56%	0.54%	1,341	1,467	126
Names4Ever	26	26	0.53%	0.52%	1,251	1,391	140
Galcomm	27	27	0.50%	0.44%	1,177	1,180	3
123Registration	28	28	0.48%	0.43%	1,149	1,167	18
1stDomain.Net	29	29	0.43%	0.38%	1,010	1,013	3
CoreNic	31	30	0.36%	0.37%	857	987	130
NewDentity	30	31	0.41%	0.36%	968	968	0
Registration Technologies	32	32	0.28%	0.25%	674	675	1
Domains-USA	33	33	0.28%	0.25%	666	667	1
NetNames	34	34	0.27%	0.24%	636	651	15
SignatureDomains	35	35	0.25%	0.23%	597	627	30
EasySpace	39	36	0.22%	0.22%	532	585	53
Wideport	36	37	0.23%	0.21%	553	576	23
AIT Domains.com	42	38	0.19%	0.21%	447	565	118
DomainPeople	37	39	0.23%	0.21%	539	564	25
Corporate Domains	38	40	0.23%	0.20%	535	550	15
DomainInfo	40	41	0.22%	0.20%	516	548	32
007Names	41	42	0.20%	0.18%	472	473	1
WebNames	44	42	0.18%	0.18%	421	473	52
IARegistry	45	43	0.18%	0.17%	418	465	47
SafeNames	46	44	0.17%	0.16%	415	438	23
Internetters	43	45	0.18%	0.16%	427	437	10
BookMyName	47	46	0.17%	0.16%	409	419	10
Omnis.com	50	47	0.15%	0.15%	353	406	53
Address Creation	48	48	0.15%	0.14%	363	390	27
dotearth	49	49	0.15%	0.14%	357	370	13
Catalog.com	52	50	0.11%	0.14%	266	366	100
Directl.com	51	51	0.13%	0.12%	317	317	0

			100%	100%	237,530	269,210	31,680
, tog.ou.y. tog.ou.di	П 00	33	0.0070	0.0070	11	'''	O .
RegistryRegistrar	66	65	0.00%	0.00%	11	11	0
USBeacon	65	64	0.01%	0.01%	14	14	0
AmericanDomainReg	67	63	0.00%	0.01%	1	21	20
ArcticNames	64	63	0.01%	0.01%	20	21	1
USReserve	63	62	0.02%	0.01%	38	37	(1)
Doregi	62	61	0.03%	0.03%	72	75	3
TotalRegistrations	60	60	0.04%	0.05%	100	138	38
BareMetal	58	59	0.06%	0.05%	132	141	9
DomainsAtCost	57	58	0.06%	0.05%	145	145	0
Bluehill.com	59	57	0.05%	0.06%	118	151	33
NamesDirect	61	56	0.04%	0.06%	87	168	81
DomainNameSys	56	55	0.06%	0.07%	154	175	21
ClearVisant	54	54	0.09%	0.08%	202	202	0
Secura-GmbH	55	53	0.08%	0.08%	181	203	22
Alice's Registry	53	52	0.11%	0.09%	251	253	2

Q2 2002

Quarterly Report

Notes From All Over

by Cameron Powell

Intrigue! Controversy! Whatever the domain industry may allegedly lack, it certainly makes up for any such deficits in entertainment value.

Recent weeks have provided their share. Some of our favorite personalities, engaged in controversy, all in the same month: the estimable Joe Sims, registrars in general, the folks at Molson Brewery, Karl Auerbach, and the Nigerians who specifically want our assistance in rescuing a cool \$50 mil from frozen Swiss bank accounts.

Joe Sims' Response to John Gilmore re: ICANN

The July 3 response of Joe Sims, ICANN's primary outside counsel, to John Gilmore's *Salon* interview of July 2 defies easy summary. The Gilmore interview is here: www.salon.com/tech/feature/2002/07/02/gilmore/index.html. And a taste of the blistering rhetoric of Sims' response: "Since John Gilmore chooses to use my name in his imaginary history of how we got to where we are, I thought it would be appropriate to lay out the real facts." *See* http://www.interesting-people.org/archives/interesting-people/200207/msg00022.html. Fun for the whole family.

INFO Studies Its Product's Utilization

Afilias released a review of utilization of names registered in the INFO gTLD. The proprietary algorithm developed by Afilias surveys the entire INFO portfolio, looks for key features and words on sites and, on the basis of findings, chunks sites into categories:

- Live (24%): Dedicated and in active use
- **Protected** (1.5%): Password protected
- Redirect (8%): Immediately redirected to another URL
- Indeterminate status (18%): Content unclear, no error message presented
- Parked sites (12%): Registered, content indicating imminent use
- **Inactive** (35%): Registered, no content indicating imminent use

According to Afilias spokespersons Roland LaPlante and Heather Carle, the reports have the potential to become a very useful tool for registrars and resellers, who will be able to tell which names are more likely to renew — and thus make revenue streams more transparent and predictable.

Trademark Outrage of the Month

This month, the award surely goes to Canada's Molson Brewery, for boldly attempting to extend their trademark rights where they ought not to have gone at all.

An Ontario Superior Court ruling issued on July 18 held that Douglas Black, a businessman, had superior rights to the Internet domain name canadian.biz than Molson, by virtue of the fact that he had registered the domain name and that Molson, naturally, had not. (Molson appears not to believe it has sole rights to Canadian.com, net, org, and so on. Just Canadian.biz.) The court rejected Molson's claim that the company had a virtual patent on the use of the word "Canadian" in any context simply because they owned a trademark on "Canadian" for *beer*. Does Canada allow courts to levy sanctions for frivolous lawsuits?

On the other hand, who are we to be outraged? After all, Molson explains on its site that "When you drink Molson ... it says you're the kind of guy who [isn't] shackled by society's rules." But is it really basic trademark principles that your basic Molson drinker is trying to escape?

Auerbach on Competition and Regulation in the DNS

Still in the midst of his lawsuit to open up ICANN's books to inspection without conditions of any kind, Karl Auerbach, a member of ICANN's Board of Directors, had not stopped swinging. Addressing the issue of competition in the DNS on a list serv, Karl said in late July:

Dealing with competition is easy: allow it.

Q2 2002

Allowing competition is something that ICANN has never tried. Instead ICANN has imposed itself as a very expen sive, very slow, and very incapable gatekeeper.

ICANN should allow hundreds, even thousands of new TLDs to be established yearly.

ICANN should cease micromanagement of new TLDS -Those who set up new TLDs ought to be allowed to define their own businesses. They ought to be permitted to [succeed] or fail on their merits and abilities.

As a technical matter the root zone can contain millions of entries with no performance degr[a]dation.

It is not for ICANN to define what constitutes fraudul[e]nt or deceptive practices. That is a matter for legislatures and law enforcement; they've dealt with shysters in the past, they can deal with e-shysters in the present and future.

ICANN's proper job is to merely make sure that the technical nuts and bolts of IP address allocation and root zone creation/operation are technically sound. That is the extent and limit of ICANN's role.

For ICANN to pretend to be capable of deali[ng] with issues arising out from compet[it]ive and anti-competitive practices would be to vastly expand its scope and make it into an Internet Commerce Commission.

Nor should ICANN be a body that protects the consumer from new TLD behaviour.*

ICANN is competent neither to be a trade-practices regulatory body nor to be a consumer protection agency. ICANN's rejection of its obligation to include the public in its decisions renders ICANN particularly unfit for either of these roles.

Let us be extremely hesitant about assigning to ICANN any powers beyond the minimal set attached to the technical concerns of IP address allocation and the operation of the NTIA root zone and root servers.

– karl –

Even if you don't always agree with Karl, you can't accuse him of failing to do his own thinking. And as of late July, Karl had persuaded a California state court judge that he was being improperly denied access to

* [Karl's footnote]: The whole issue of the degree to which ICANN ought to be a consumer protection body with regard to the preexisting .com/.net/.org TLDs is something that has been under-discussed.

ICANN's books. This surprised many observers, because it was never a slam-shut case. No word on whether ICANN will appeal.

Nigerian Ups the Ante

In other news, DR. MARAIM ABACHA, wife of the late Nigeria Military Head of State, General Sanni Abacha who apparently died on the 8th of June, 1998, while still on active duty, has announced to SnapNames personally, via e-mail, that she currently has "within [her] reach" the sum of Fifty Million US Dollars (US\$50,000,000) cash, which appears to be more than she had the last time she wrote and which we can share if only we would take steps to assist her in unfreezing the account it is in, which has some relation to the Russians and a steel plant.

On Biting Off and Chewing

Perhaps in the category of not biting off more than one really, technically, wants to chew, Domain Registry of Canada's (DROC's) defamation lawsuit against Tucows (Tucows and its resellers evidently said some negative things about DROC's email marketing campaigns to the registrants of its competitors) has resulted in a stinging counterclaim by Tucows.

Tucows defends itself primarily by asserting that what it said about DROC isn't defamatory because it's all true. And Tucows, alleging damages as a result of the alleged deceptive practices of DROC's email campaigns, mirrors DROC's request for \$10 million in damages (presumably in Canadian dollars). In short, Tucows lists claims of "unlawful interference with economic relations," unjust enrichment, diminution of reputation, and violation of Canadian competition and trademark laws, and Tucows requests punitive damages and costs and a permanent injunction against any further deceptive campaigns. Absent an early settlement, the case promises some fireworks for months to come, and all of us free-riders not having to pay to watch.

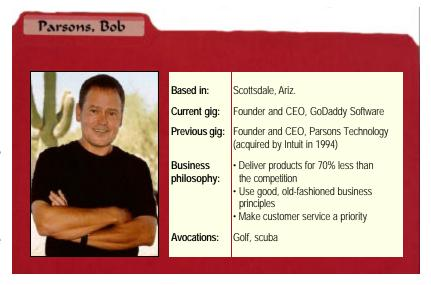
Bob Parsons Keeps It Simple

by Mason Cole

Tt's easy to talk to Bob Parsons. You get the feeling whatever he's doing comes easily to him.

What was the best lesson you learned from the Marine Corps?

While that may be true today, it's due to some lessons learned early in an entrepreneurial career that stretches back to 1979. When it comes to business, Parsons likes to keep things simple and easy – he strives to uncomplicate the complicated. And if anything isn't easy for him, he turns the situation into a productive lesson.



Productive, indeed. The domain-name registration side of GoDaddy Software, the company Parsons founded in Scottsdale, Ariz., has leaped over competitors on the way to a top ten market share ranking. At the end of the second quarter of 2001, GoDaddy stood at #18 on the ranking list of COM, NET and ORG (CNO) registrations, with 181,870. One year later, the company is firmly entrenched in the top ten — it currently holds the #7 spot in CNO registrations with 967,441.

A native of Baltimore, Parsons joined the Marine Corps at age 17, served in Vietnam, then returned home to earn an Accounting degree and practice as a CPA. He has steadily built successful businesses since then, all founded on the root idea of simplicity and value. "None of this," he says, "is Harvard Business School."

Eschewing the elaborate in almost every aspect of his business, Parsons works from a folding table as a desk and takes only \$5.50 per hour in salary. From the simple office he keeps, his most recent effort is the launch of Wild West Domains, a newly accredited registrar that is offering what he describes as "tier one" services to the reseller community. *State of the Domain* spoke with him from Scottsdale as he was recovering from a back injury, where he opined on the simple secrets of a successful business, the value of staying focused, and the future of GoDaddy.

Don't volunteer. I don't mean not to volunteer for the military, just don't volunteer for jobs in the military. I volunteered for a beach party one day and spent two days unloading trucks.

Actually, the best lesson is that life is short and you shouldn't take things too seriously. The Marine Corps took away my fear of being an

entrepreneur — I learned to not think actively about failure, to always look ahead and focus on what happens when your plan *does* work. I've been on my ass 30 times and I know I can always park cars for a living.

How did you get into accounting?

I came out of the military and was working at a steel plant. I knew I wanted to go to college, but didn't know you needed a major — how would I know? Nobody where I grew up went to college. I looked through the catalog and the first major in the book was Accounting. I was good at math, so I became an accountant.

You're a CPA?

Passed the exam and practiced for five years. But I didn't really enjoy it.

Now you're an entrepreneur.

Right. I've always had that bug. I used to browse *Byte* magazine and dream that my ads would appear next to the big boys'.

Q2 2002

How did you make the leap from CPA to entrepreneur?

I was a CPA by education, but really a computer hobbyist. I had one of the first Apple and IBM personal machines and wanted a program to track my checkbook, family finances, that kind of thing. All the off-the-shelf software was overpriced and bad. So I wrote my own.

My friends thought it was slick and said it was worth forming a company around. I named the program MoneyCounts, created a basement company with \$15,000 in cash and priced the software at \$129.

And?

I went broke. Didn't sell anything.

Back to the drawing board.

The second year, I worked on the software some more. I took the bonus I had from my other job and a tax refund, a total of \$25,000, and tried again. I lost that too.

What was the problem?

The product was good but I was trying to compete with everyone head-to-head. And it was priced too high.

Round three?

This time I got it right. I borrowed \$50,000 to buy some leads, dropped the software price to \$12, and it took off. I had a 30% buy rate and started turning a profit.

Now you're getting somewhere.

Right. We did a tax product at first, and then started adding others.

What were the keys to your product success?

Simplicity, making things understandable. I like things regimented and in order. Today, we try to make GoDaddy's product offerings uncomplicated.

Also, I've always looked for synergies for our customers. Anything we've added needs first to leverage technology, and second, be attractive and useful to our existing customers.

We did this at Parsons Technology, too. Once, we were presented an opportunity to develop software for the Christian market. It made sense to invest in it — these are wonderful customers. Well, Christians file tax returns too, so there was a synergy, and that segment bought our tax software because they trusted us.

Parsons Technology grew to be pretty big before it was acquired.

In 1994, we were just under \$100 million with 1,000 employees and three million customers.

And we had fun doing it. An exit strategy and going public were the farthest things from my mind. I love technology — I wanted to do something satisfying from a software standpoint, deliver a product as good, or better, than anyone else's, and at a price nobody could touch.

And you did all this in Iowa?

I was sent there for a previous job and stayed in Cedar Rapids for 15 years. Iowa's technology infrastructure is excellent. Iowans are very hard-working, and the region is surrounded by big universities with good technology programs, so you're able to draw talent directly from there. GoDaddy has offices in Cedar Rapids today.

But now you're in Scottsdale.

Life is short. You might as well spend some time where the weather is good.

So you opened the doors at GoDaddy. Where did that name come from, anyway?

Well, at first it was called Jomax Technologies. Jomax is a dirt road near my home. But we needed a name that people would remember and pulled GoDaddy out of the sky. It sounded hip in a kind of retro way. We couldn't have picked a better name — everyone smiles, everyone remembers it.

How did you decide to become a registrar?

GoDaddy was founded as software company — our first product was designed to help people build websites. As we were selling software, we heard people talking about registering domain names and had the idea we could offer that service as a customer convenience.

STATE OF THE DOMAIN™

Q2 2002

We looked at it, and the market seemed overpriced and ready for new competitors. We thought we could make a difference as a registrar. We tried to bring to the table the Parsons Technology principles: deliver a high degree of service, be price-competitive, have a wide array of products to complement the domain experience. We also sell e-mail service, site software and now tax software.

Is any one product leading the charge at GoDaddy?

There's no clear leader. Our intention is to have all the products contribute as equally as possible.

And you're back to selling tax software?

Yep. Everyone needs to file a tax return.

What's your intention for this business?

We're approaching 140 employees now. In ten years, GoDaddy will be a billion-dollar company. Reinvestment of our profits in technology and software product opportunities — which are wide — will make this happen. We continue to be rewarded and become more profitable.

How can you keep up that kind of pace?

I'd stack our staff up against anyone anywhere. Depth is good. We have very sharp people. I try to stay well informed, but allow them to do their jobs and not make decisions for them.

I know the pace can be done. We did it at Parsons. We keep development teams small and never remove

them from the product. We have a great QA (quality assurance) effort. Keeping your teams on a product is a lesson I learned from Microsoft. When Word came out, it was competing with WordPerfect and other programs, and Word was a dog. But Bill Gates never stopped developing the product, and he still hasn't. He eventually passed everyone. So any product we offer from GoDaddy is constantly under development.

What would customers say about GoDaddy?

We're a straight shooter, we do what we say, we take good care of you with service. We remedied what was a bad domain name transfer of ownership policy.

Your thoughts on the domain name industry and changes ahead?

Current products will become more commoditized, except for special situations. Companies with the advantage will focus on fundamentals. The industry could be regulated better, more fairly — this is the case with many businesses. I try not to complain, though, but look for opportunities to do something about it instead.

What comes next for GoDaddy?

Our newest initiative, of course, is Wild West Domains. We're evaluating new opportunities all the time. As Bill Gates says, "The more you sell, the more you sell." As you start making a difference in the economy, things start to come to you. So keep your eyes open and decide what makes sense. There's so much opportunity that the temptation is to try to accomplish too much.

STATE OF THE DOMAIN TO

Q2 2002

Methodologies & Statistical Accuracy

napNames' domain name industry data is generated using domain names listed in the COM, NET, ORG, BIZ, INFO, NAME and US zone files. Only active domain names appear in the zone file, although a domain name does not have to be attached to a web site to be considered active. It is possible that a registrar could have domain names that are on hold, or domain names that do not have name servers listed, thus causing our report-generating process not to "credit" the registrar with such domain names. Overall industry reports are run monthly from zone files produced on the first calendar day of each month. Because some domain names may be transferred, expire, or expire and be re-registered by another registrar during the report production period, it is possible for those names not to be included in the report.

Daily reports are the result of the difference between two zone files monitored 24 hours apart. A domain name appears on or disappears from a zone file if:

- It was just registered and is being placed into the zone file;
- Its status is being changed from registrar or registry "hold" to "active";
- It is being placed on hold in the normal process of expiration;
- It is being placed on hold because of a dispute;
- Its name servers are being permanently disassociated from the domain; and

• Name server changes are made during the cycle when the zone file is generated.

Often registrars will report numbers of current registrations and percentages of market share that are larger than those documented in this report. This may be due to a number of reasons, including, but not limited to:

- Transfer of names from one registrar's accreditation to another's (perhaps the result of an acquisition);
- Allocation of names from a reseller (operating under another registrar's accreditation) to its own accreditation (in order to avoid double-counting, in this report's compilations, each registration is assigned to the actual registrar of record as documented in the zone file, regardless of the reseller that technically sold the name and manages the customer); or
- Inclusion of ccTLD registration totals or other types of names.

The above information is accurate to the best of SnapNames' knowledge and within reasonable margins of error. SnapNames is not liable for any reliance on this information. Persons with corrections or other comments are encourages to immediately bring them to SnapNames' attention. Please forward comments or questions to publisher@sotd.info.